

Pediatric Outpatient Prescription Utilization of Opioid and Non-Opioid Containing Antitussives

Tracy Pham, Pharm.D.
Division of Epidemiology II

Office of Pharmacovigilance and Epidemiology
Office of Surveillance and Epidemiology
Center for Drug Evaluation and Research
U.S. Food and Drug Administration

September 11, 2017

Pediatric Advisory Committee Meeting



Outline

- Prescription utilization data
- Prescriber specialty
- Office-based physician survey data
- Data limitations
- Summary



Prescription Utilization Data

- QuintilesIMS, National Prescription Audit™ Database
- Measures prescriptions dispensed from U.S. outpatient retail pharmacies to patients across all payment methods
- Data are projected from a sample of nearly 90% of total outpatient retail prescriptions to provide national estimates of utilization



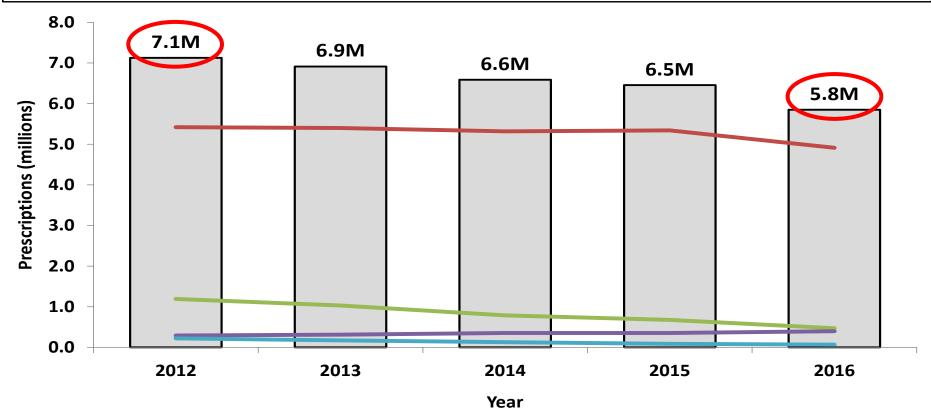
Prescription Data: Products Included

- Opioid containing antitussives (OCAs)
 - Hydrocodone containing antitussives (HCAs)
 - Codeine containing antitussives (CCAs)
 - Available OTC, but not captured if sold without a prescription
- Non-opioid containing antitussives (non-OCAs)
 - Dextromethorphan containing antitussives (DCAs)
 - Available OTC, but not captured if sold without a prescription
 - Benzonatate

Total Pediatric Antitussive Utilization



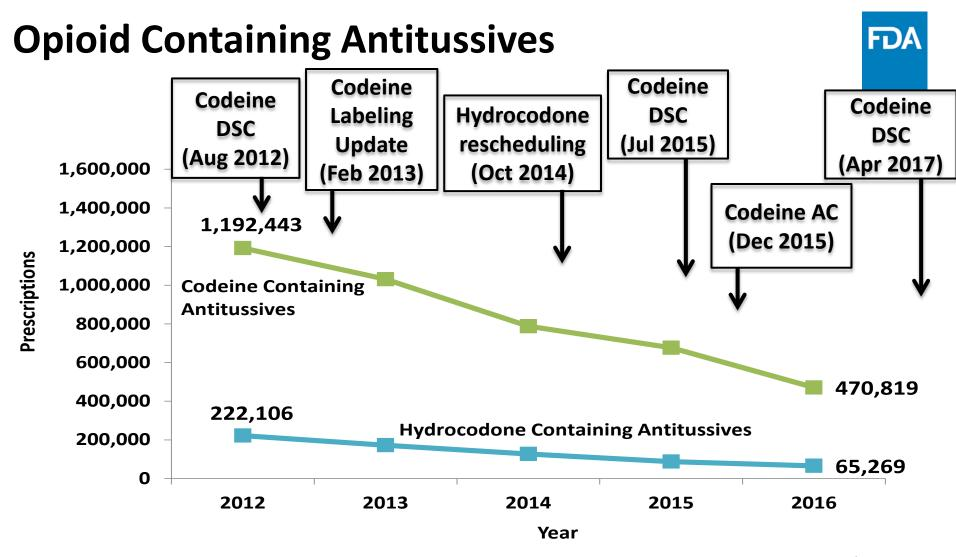




National estimates of total antitussive prescriptions dispensed to pediatric patients (0-17 years*) from U.S. outpatient retail pharmacies

*Patient age groups are inclusive of all patients up to the day before their next birthday. For example, patients aged 0-17 years include patients less than 18 years old (17 years and 11 months).

Source: QuintilesIMS, National Prescriptions Audit™. 2012-2016. Data extracted June 2017.



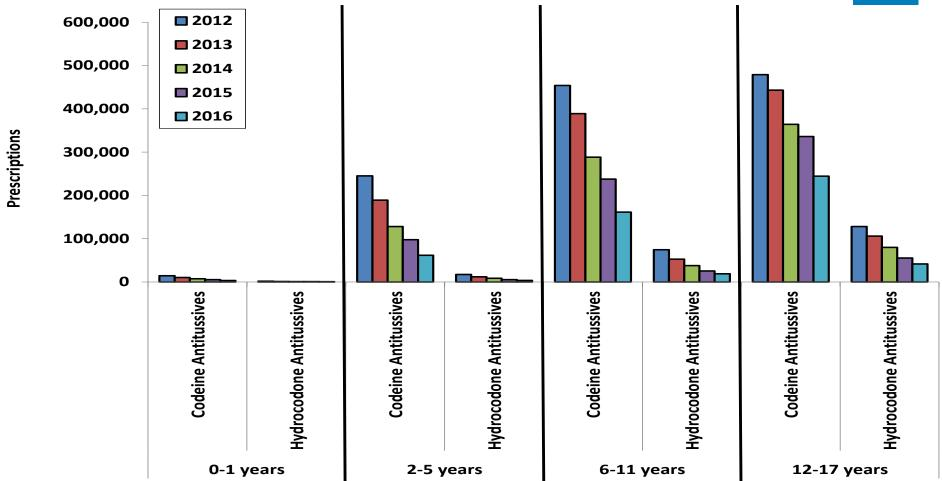
National estimates of prescriptions dispensed for opioid containing antitussives to pediatric patients (0-17 years*) from U.S. outpatient retail pharmacies

*Patient age groups are inclusive of all patients up to the day before their next birthday. For example, patients aged 0-17 years include patients less than 18 years old (17 years and 11 months).

Source: QuintilesIMS, National Prescriptions Audit™. 2012-2016. Data extracted June 2017.

Opioid Containing Antitussives by Age





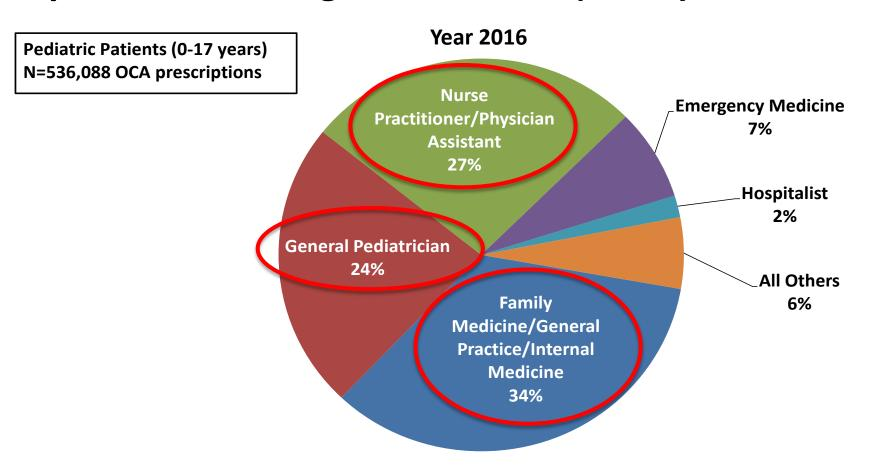
Products - Patient Age

National estimates of prescriptions dispensed for opioid containing antitussives to pediatric patients by patient age from U.S. outpatient retail pharmacies

Source: QuintilesIMS, National Prescriptions Audit™. 2012-2016. Data extracted June 2017.

Prescriber Specialties: Opioid Containing Antitussives (OCAs)





National estimates of prescriptions dispensed for opioid containing antitussives to pediatric patients by prescriber specialties from U.S. outpatient retail pharmacies

Source: QuintilesIMS, National Prescriptions Audit™. 2016. Data extracted June 2017.

U.S. Office-Based Physician Survey Data



- inVentiv Health TreatmentAnswers™ and TreatmentAnswers™ with Pain Panel
- Monthly surveys of 3,200 office-based physicians
- Data are nationally projected to reflect national prescribing patterns
- Data provide insight into prescriber intent

Top Three Products Mentioned for Cough (ICD-10 R05)



	Year 2016
Patient Age	Products
0-1 years	• Budesonide: 27.5%; Albuterol: 24%; DCAs*: 10%
2-5 years	• DCAs: 34%; Albuterol: 21%; Budesonide: 11%
6-11 years	• DCAs: 44%; Albuterol: 21%; Montelukast: 5%
12-17 years	• DCAs: 29%; Albuterol: 25%; Codeine/guaifenesin: 9%

- Codeine/guaifenesin accounted for 1% and 4% of drug mentions in patients ages 2-5 years and 6-11 years, respectively.
- No mention of hydrocodone containing antitussives in pediatric patients
- Although low, other treatment such as antibiotics and non-pharmacological therapies such as honey and glycerin were also mentioned in pediatric patients

*DCAs refer to dextromethorphan containing antitussives.

Source: inVentiv Health Research and Insights LLC., TreatmentAnswers™. 2016. Data extracted June 2017.

Limitations



- Outpatient retail dispensed prescription data
 - Dispensing trends may not apply to other settings of care (e.g. inpatient, clinic)
 - OTC sales data are not captured

- Office-based physician survey data
 - Prescribing patterns of subspecialty prescribers in inpatient or clinic settings may not be captured
 - A drug use mention associated with a diagnosis may not necessarily result in a prescription being generated

Summary



- In 2016, ~5.8 million total antitussive prescriptions were dispensed to patients ages 0-17 years, a decrease since 2012
 - Primarily dextromethorphan containing antitussives: 4.9 million prescriptions in 2016
- Use of opioid containing antitussives decreased across all pediatric ages
 - Codeine antitussives: 471,000 prescriptions in 2016
 - Hydrocodone antitussives: 65,000 prescriptions in 2016
- Aside from antitussives, various treatments including antiasthmatics were mentioned for cough relief in pediatric patients



Thank you