#### FACT SHEET FOR HEALTH CARE PROVIDERS EMERGENCY USE AUTHORIZATION (EUA) OF REGEN-COV<sup>®</sup> (casirivimab and imdevimab)

#### AUTHORIZED USE

#### **TREATMENT**

The U.S. Food and Drug Administration (FDA) has issued an Emergency Use Authorization (EUA) to permit the emergency use of the unapproved product, REGEN-COV (casirivimab and imdevimab) co-formulated product and REGEN-COV (casirivimab and imdevimab) supplied as individual vials to be administered together, for the treatment of mild to moderate coronavirus disease 2019 (COVID-19) in adult and pediatric patients (12 years of age and older weighing at least 40 kg) with positive results of direct SARS-CoV-2 viral testing, and who are at high risk for progression to severe COVID-19, including hospitalization or death.

#### Limitations of Authorized Use

- REGEN-COV is not authorized for treatment of mild to coderate COVID-19 in geographic regions where infection is likely to have been caused by a non-susceptible SARS-CoV-2 variant based on available information such as parient susceptibility to this drug and regional variant frequency.
  - FDA's determination and any updates will be available at: <u>https://www.fda.gov/emergency-prepa edness-au-response/mcm-legal-regulatory-and-policy-framework/aregel.gov/ese-authorization#coviddrugs.</u><sup>1</sup>

DR

- REGEN-COV (casirivimab and implements) is not authorized for use in patients:
  - who are hospitalized due t COVID 19,
  - who require oxygen the rape due to OVID-19, OR
  - who require an increase in baceline oxygen flow rate due to COVID-19 in those on chronic oxygen herapy due to underlying non-COVID-19 related comorbidity.
- Monoclonal antibodies, such as REGEN-COV, may be associated with worse clinical outcomes when accupie tered to hospitalized patients with COVID-19 requiring high flow oxygen as pechanical ventilation.

### POST-EXPOSULE KOLLYLAXIS

The U.S. Food and Dag Administration (FDA) has issued an Emergency Use Authorization (EUA) to permit the emergency use of the unapproved product, REGEN-COV (casirivimab and imdevimab) co-formulated product and REGEN-COV (casirivimab and imdevimab) supplied as individual vials to be administered together, in adult and pediatric individuals (12 years of age and older weighing at least 40 kg) for post-exposure prophylaxis of COVID-19 in individuals who are at high risk for progression to severe COVID-19, including hospitalization or death, and are:

• not fully vaccinated<sup>2</sup> or who are not expected to mount an adequate immune response to complete SARS-CoV-2 vaccination (for example, individuals with

<sup>&</sup>lt;sup>1</sup> FDA will monitor conditions to determine whether use in a geographic region is consistent with this scope of authorization, referring to available information, including information on variant susceptibility [see Microbiology/Resistance Information (15)], and CDC regional variant frequency data available at: <a href="https://covid.cdc.gov/covid-data-tracker/#variant-proportions">https://covid.cdc.gov/covid-data-tracker/#variant-proportions</a>. <sup>2</sup>Individuals are considered to be fully vaccinated 2 weeks after their second vaccine dose in a 2-dose series (such as the Pfizer or Moderna vaccines), or 2 weeks after a single-dose vaccine (such as Johnson & Johnson's Janssen vaccine). See this website for more details: <a href="https://www.cdc.gov/coronavirus/2019-ncov/vaccines/fully-vaccinated.html#vaccinated">https://www.cdc.gov/coronavirus/2019-ncov/vaccines/fully-vaccinated</a>.

immunocompromising conditions including those taking immunosuppressive medications<sup>3</sup>) and

- $\circ~$  have been exposed to an individual infected with SARS-CoV-2 consistent with close contact criteria per Centers for Disease Control and Prevention  $(\text{CDC})^4~\text{or}$
- who are at high risk of exposure to an individual infected with SARS-CoV-2 because of occurrence of SARS-CoV-2 infection in other individuals in the same institutional setting (for example, nursing homes, prisons) [see Limitations of Authorized Use (1.2)].

#### Limitations of Authorized Use

- REGEN-COV is not authorized for post-exposure prophylaxis of COVID-19 in geographic regions where exposure is likely to have been to a non-susceptible SARS-CoV-2 variant, based on available information including variant susceptibility to this drug and regional variant frequency.
  - FDA's determination and any updates will be available at. <u>https://www.fda.gov/emergency-preparedness-and-response/nem-legal-regulatory-and-policy-framework/emergency-use/authorization#coviddrugs.</u><sup>5</sup>
- Post-exposure prophylaxis with REGEN-COV (caurivinab a d indevimab) is not a substitute for vaccination against COVID-19.
- REGEN-COV (casirivimab and imdevimab) is not a shorie d for pre-exposure prophylaxis for prevention of COVID-19.

#### **RECENT MAJOR CHANGES**

Limitations of Authorized Use up ated Line tations of Authorized	
Use for treatment and post-explosure cortexiaxis	Revised 1/2022
Box-Removed SARS CoV-2 in variant section	Revised 1/2022
Antiviral Resistance (Section 15): addition of information on	
susceptibility of S. R. CoV-2 variants to REGEN-COV	
(Tables 9 april 10 and polices based on latest viral surveillance	
report Revis	ed 12/2021, 8/2021
Dosage and Maministration (Section 2.4) and How Supplied/	
Storage and Andling (Section 19): updated storage temperature	
range and duration	Revised 11/2021
Dosage and Administration (Box, Section 2.4, Section 3,	
Section 19): addition of co-packaged carton	Revised 09/2021
Dosage and Administration (Section 2.4): addition of 5% Dextrose	
as diluent	Revised 09/2021
Authorized Use: addition of new indication for post-exposure	
	Box-Removed SARS/CoV-2 Viral variant section Antiviral Resistance (Section 15): addition of information on susceptibility of SLPS/CoV-2 variants to REGEN-COV (Tables 9 and To and updates based on latest viral surveillance report Revis Dosage and Maministration (Section 2.4) and How Supplied/ Storage and Administration (Box, Section 2.4, Section 3, Section 19): addition of co-packaged carton Dosage and Administration (Section 2.4): addition of 5% Dextrose as diluent

<sup>&</sup>lt;sup>3</sup> See this website for more details: <u>https://www.cdc.gov/coronavirus/2019-ncov/science/science-briefs/fully-vaccinated-people.html</u>

<sup>&</sup>lt;sup>4</sup> Close contact with an infected individual is defined as: being within 6 feet for a total of 15 minutes or more, providing care at home to someone who is sick, having direct physical contact with the person (hugging or kissing, for example), sharing eating or drinking utensils, or being exposed to respiratory droplets from an infected person (sneezing or coughing, for example). See this website for additional details: <u>https://www.cdc.gov/coronavirus/2019-ncov/if-you-are-sick/quarantine.html</u>

<sup>&</sup>lt;sup>5</sup> FDA will monitor conditions to determine whether use in a geographic region is consistent with this scope of authorization, referring to available information, including information on variant susceptibility [see Microbiology/Resistance Information (15)], and CDC regional variant frequency data available at: https://covid.cdc.gov/covid-data-tracker/#variant-proportions.

	prophylaxis of COVID-19	Revised 07/2021
•	Dosage and Administration (Box, and Section 2.2): updated	
	authorized dosage for post-exposure prophylaxis of COVID-19	Revised 07/2021
•	Authorized Use: expanded the definition of progression of severe	
	COVID-19 to include death	Revised 06/2021
٠	Dosage and Administration (Box, and Section 2.2): updated	
	authorized dosage	Revised 06/2021
•	Dosage and Administration (Box, Section 2.2 and 2.4): updated with	
	subcutaneous route of administration as an alternative for those who	
	cannot receive intravenous infusion	Revised 06/2021
٠	Dosage and Administration (Box, Section 2.2 and 2.4): updated with	
	co-formulation	Revised 06/2021
٠	Warnings: Hypersensitivity Including Anaphylaxis and Infusion-	
	Related Reactions (Section 5.1): addition of vasovagal reactions	Revised 06/2021
٠	Overall Safety Summary, Clinical Trials Experience (Section 61):	
	addition of Phase 3 results and safety with subcutaneous during	Revised 06/2021
٠	Clinical Trial Results and Supporting Data for EUA, Mile to	
	Moderate COVID-19 (Section 18.1): addition of Physe 3 day for	
	the authorized dose	Revised 06/2021
٠	Dosage and Administration (Box and Section 1.1). valued	
	high risk criteria for patient selection	Revised 05/2021
٠	Dose Preparation and Administration Instructures (Section 2.4):	
	provides updated minimum infusion times based on size of	
	infusion bag used	Revised 03/2021
٠	New proprietary name: REGEN-OV	Revised 02/2021
•	Warnings: Hypersensitivity In lucing Anaphylaxis and	
	Infusion-Related Reactions (Section 5.1) – addition of new	
	symptoms	Revised 02/2021
٠	Warnings: Clinical Worsening AKer REGEN-COV	
	Administration (Section 3.2) – new warning added	Revised 02/2021

REGEN-COV has been uthor of by FDA for the emergency uses described above.

REGEN-COV is no ODA-approved for these uses.

REGEN-COV is authorized only for the duration of the declaration that circumstances exist justifying the authorization of the emergency use of REGEN-COV under section 564(b)(1) of the Act, 21 U.S.C. § 360bbb-3(b)(1), unless the authorization is terminated or revoked sooner.

### <u>Treatment</u>

This EUA is for the use of the unapproved product, REGEN-COV (casirivimab and imdevimab) co-formulated product and REGEN-COV (casirivimab and imdevimab) supplied as individual vials to be administered together, for the treatment of mild to moderate COVID-19 in adult and pediatric patients (12 years of age and older weighing at least 40 kg) with positive results of direct SARS-CoV-2 viral testing, and who are at high risk for progression to severe COVID-19, including hospitalization or death *[see Limitations of Authorized Use (1.1)]*.

#### **Post-Exposure Prophylaxis**

This EUA is for the use of the unapproved product, REGEN-COV (casirivimab and imdevimab) co-formulated product and REGEN-COV (casirivimab and imdevimab) supplied as individual vials to be administered together, in adult and pediatric individuals (12 years of age and older weighing at least 40 kg) for post-exposure prophylaxis of COVID-19 in individuals who are at high risk for progression to severe COVID-19, including hospitalization or death, and are:

- not fully vaccinated<sup>2</sup> or who are not expected to mount an adequate immune response to complete SARS-CoV-2 vaccination (for example, individuals with immunocompromising conditions including those taking immunosuppressive medications<sup>3</sup>) and
  - have been exposed to an individual infected with SARS-CoV-2 consistent with close contact criteria per Center for Disease Control and Prevention (CDC)<sup>4</sup> or

who are at high risk of exposure to an individual infected with SARS-CoV-2 because of occurrence of SARS-CoV-2 infection in other individuals in the same institutional setting (for example, nursing homes, prisons) [see Limitations of Autoprived Use (1.2)].

#### Criteria for Identifying High Risk Individuals

The following medical conditions or other factors only place adults and pediatric patients (age 12-17 years and weighing at least 40 kg) a high r risk for progression to severe COVID-19:

- Older age (for example, age 165 years of a e)
- Obesity or being overweight (or example, BMI >25 kg/m<sup>2</sup>, or if age 12-17, have BMI ≥85th percentile for their are and gender based on CDC growth charts, <u>https://www.cdc.gov/growthetart/clinical\_charts.htm</u>)
- Pregnancy
- Chronic kidney dresse
- Diabetes
- Immune uppre sive disease or immunosuppressive treatment
- Cardiovast ar disease (including congenital heart disease) or hypertension
- Chronic lung iseases (for example, chronic obstructive pulmonary disease, asthma [moderate-to-severe], interstitial lung disease, cystic fibrosis and pulmonary hypertension)
- Sickle cell disease
- Neurodevelopmental disorders (for example, cerebral palsy) or other conditions that confer medical complexity (for example, genetic or metabolic syndromes and severe congenital anomalies)
- Having a medical-related technological dependence (for example, tracheostomy, gastrostomy, or positive pressure ventilation (not related to COVID-19))

Other medical conditions or factors (for example, race or ethnicity) may also place individual patients at high risk for progression to severe COVID-19 and authorization of REGEN-COV under the EUA is not limited to the medical conditions or factors listed above. For additional information on medical conditions and factors associated with increased risk for progression to severe COVID, see the CDC website: <u>https://www.cdc.gov/coronavirus/2019-ncov/need-extra-precautions/people-with-medical-conditions.html</u>. Healthcare providers should consider the benefit-risk for an individual patient.

#### Available Dosage Forms of REGEN-COV:

REGEN-COV (casirivimab and imdevimab) is available as:

- **1.** A single vial which contains two antibodies co-formulated in a 1:1 ratio of casirivimab and imdevimab or
- 2. Individual antibody solutions in separate vials, which may be supplied in separate cartons or together in a single carton (also referred to as a co-packaged carton), or in a dose pack.

#### **Routes of Administration for REGEN-COV:**

REGEN-COV may be administered by intravenous infusion or ubcutaneous injection.

#### FOR TREATMENT, INTRAVENOUS INFUSION IS STRONGLY RECOMMENDED. SUBCUTANEOUS INJECTION IS AN ALTERNATIVE ROUTE OF ADMINISTRATION WHEN INTRAVEN US AFUSION IS NOT FEASIBLE AND WOULD LEAD TO DELAY IN TREATMENT.

# FOR POST-EXPOSURE PROPHYLAXLS, SUBCUTANEOUS INJECTION OR INTRAVENOUS IN JUSION CAN BE USED.

#### **Treatment Dosage**

- The authorized dosage is 600 mm of casirivimab and 600 mg of imdevimab administered together as a single nervenous infusion or by subcutaneous injection as soon as possible after positive SARS-CoV-2 viral testing and within 10 days of symptom onset [see Flosage and Administration (2.2) and Clinical Trial Results and Supporting and for SUA (8.1)].
- The authorized losage of 600 mg of casirivimab and 600 mg of imdevimab for subcutance of administration for treatment is selected based on the totality of the scientific evolution, incorporating clinical data, viral load reduction data (pharmacodynamics) and pharmacokinetic data [see Clinical Pharmacology (14.2) and (14.3)].

#### Post-exposure Prophylaxis Dosage

- The authorized dosage is 600 mg of casirivimab and 600 mg of imdevimab administered by subcutaneous injection or together as a single intravenous infusion as soon as possible following exposure to SARS-CoV-2.
- For individuals in whom repeat dosing is determined to be appropriate for ongoing exposure to SARS-CoV-2 for longer than 4 weeks and who are not expected to mount an adequate immune response to complete SARS-CoV-2 vaccination, the initial dose is 600 mg of casirivimab and 600 mg of imdevimab by subcutaneous injection or intravenous infusion followed by subsequent repeat dosing of 300 mg of casirivimab and 300 mg of imdevimab by subcutaneous injection or intravenous infusion followed by subcutaneous injection or intravenous infusion followed by subcutaneous injection or intravenous infusion for the duration of ongoing exposure.

• The authorized dosage including dosage for repeat dosing is based on the totality of the scientific evidence including clinical pharmacology data and clinical trial data [see Clinical Trial Results and Supporting Data for EUA (18.2) and Clinical Pharmacology (14.3)].

#### For Intravenous Infusion:

- Co-formulated casirivimab and imdevimab solution in a vial and casirivimab and imdevimab solutions in individual vials must be diluted prior to intravenous administration.
- Administer casirivimab and imdevimab together as a single intravenous infusion via pump or gravity (see Table 1, Table 2, Table 3 and Table 4).
- Clinically monitor patients during infusion and observe patients for at least 1 hour after infusion is complete.

For Subcutaneous Injection:

- Administer casirivimab and imdevimab using the co-formalated polution in a vial or using the individual vials (see Table 5 and Table 6).
- Clinically monitor patients after injections and observe patients for at least 1 hour after injections.
- For treatment, subcutaneous injection is an alternative route of administration when intravenous administration is not feasible and would had to delay in treatment. For post-exposure prophylaxis, either subcutated a injection or intravenous infusion can be administered.

REGEN-COV may only be administered in setting, in which health care providers have immediate access to medications to that a severe afusion or hypersensitivity reactions, such as anaphylaxis, and the ability to activate the emergency medical system (EMS), as necessary.

Health care providers must submit a report on <u>ALL MEDICATION ERRORS</u> and <u>ALL</u> <u>SERIOUS ADVERSE EVANTS</u> obtentially related to REGEN-COV. See Sections 8 and 9 of the Full EUA respribin. Information for reporting instructions below.

• Patients trend with REGEN-COV should continue to self-isolate and use infection control measures (e.g., wear mask, isolate, social distance, avoid sharing personal items, clean and disinfect "high touch" surfaces, and frequent handwashing) according to CDC guidelines.

The authorized dosage may be updated as additional data from clinical trials becomes available.

For information on clinical trials that are testing the use of REGEN-COV in COVID-19, please see <u>www.clinicaltrials.gov</u>.

#### Contraindications

REGEN-COV is contraindicated in individuals with previous severe hypersensitivity reactions, including anaphylaxis, to REGEN-COV [see Warnings and Precautions (5.1)].

#### Dosing

#### Patient Selection for Treatment and Post-Exposure Prophylaxis

This section provides essential information on the unapproved product, REGEN-COV (casirivimab and imdevimab) co-formulated product and REGEN-COV (casirivimab and imdevimab) supplied in individual vials to be administered together in adult and pediatric patients (12 years of age and older weighing at least 40 kg) who are at high risk for progression to severe COVID-19, including hospitalization or death for:

- Treatment of mild to moderate COVID-19 in adult and pediatric patients with positive results of direct SARS-CoV-2 viral testing [see Limitations of Authorized Use (1.1)].
- Post-exposure prophylaxis of COVID-19 in high risk individuals who are:
  - not fully vaccinated<sup>2</sup> or who are not expected to mount an adequate immune response to complete SARS-CoV-2 vaccination (for example, individuals with immunocompromising conditions including those transformunosuppressive medications<sup>3</sup>) and
    - have been exposed to an individual intected with S/RS-CoV-2 consistent with close contact criteric per Center for Disease Control and Prevention (CDC)<sup>4</sup> or
    - who are at high risk of exposure to an adjuinual infected with SARS-CoV-2 because of occurrence of SARS-CoV-2 infection in other individuals in the same instructional secting (for example, nursing homes, prisons) [see Limit tion of Authorized Use (1.2)].

#### Criteria for Identifying High Risk Ind vid also

The following medical condition or other factors may place adults and pediatric patients (age 12-17 years and weighing at lease 10 kg) at higher risk for progression to severe COVID-19:

- Older age (for example, age >55 years of age)
- Obesity or bomg over weight (for example, BMI >25 kg/m<sup>2</sup>, or if age 12-17, have BMI >85th per entile (or then age and gender based on CDC growth charts, <a href="https://www.wac.gov/growthcharts/clinical\_charts.htm">https://www.wac.gov/growthcharts/clinical\_charts.htm</a>)
- Pregnancy
- Chronic kidney disease
- Diabetes
- Immunosuppressive disease or immunosuppressive treatment
- Cardiovascular disease (including congenital heart disease) or hypertension
- Chronic lung diseases (for example, chronic obstructive pulmonary disease, asthma [moderate-to-severe], interstitial lung disease, cystic fibrosis and pulmonary hypertension)
- Sickle cell disease
- Neurodevelopmental disorders (for example, cerebral palsy) or other conditions that confer medical complexity (for example, genetic or metabolic syndromes and severe congenital anomalies)
- Having a medical-related technological dependence (for example, tracheostomy, gastrostomy, or positive pressure ventilation (not related to COVID-19))

Other medical conditions or factors (for example, race or ethnicity) may also place individual patients at high risk for progression to severe COVID-19 and authorization of REGEN-COV under the EUA is not limited to the medical conditions or factors listed above. For additional information on medical conditions and factors associated with increased risk for progression to severe COVID-19, see the CDC website: <u>https://www.cdc.gov/coronavirus/2019-ncov/need-extra-precautions/people-with-medical-conditions.html</u>. Healthcare providers should consider the benefit-risk for an individual patient.

#### Dosage

#### Treatment:

The dosage in adult and pediatric patients (12 years of age and older weighing at least 40 kg) is 600 mg of casirivimab and 600 mg of imdevimab administered together as a single intravenous infusion or by subcutaneous injection. Casirivimab and imdevimab should be given together as soon as possible after positive results of direct SARS-CoV-2 viral testing and within 10 days of symptom onset.

#### Post-Exposure Prophylaxis:

The dosage in adult and pediatric individuals (12 years of age and other relighing at least 40 kg) is 600 mg of casirivimab and 600 mg of imdevimab eliministered by subcutaneous injection or together as a single intravenous infusion. Casiri, mab and imdevimab should be given together as soon as possible following exposure to SARS (oV-2.

For individuals in whom repeat dosing is detentioned to be appropriate for ongoing exposure to SARS-CoV-2 for longer than 4 weeks and who are not expected to mount an adequate immune response to complete SARS-CoV2 vaccin tion, the initial dose is 600 mg of casirivimab and 600 mg of imdevimability solicutations injection or intravenous infusion followed by subsequent repeat dosing of 300 mg of casirivimab and 300 mg of imdevimability solicutations once every 4 weeks for the duration of ongoing exposure.

#### For Intravenous Infu

- Casiriving and indevice ab solution co-formulated in a vial and in individual vials, including approximation and dose pack, must be diluted prior to intravenous administration
- Administer cash vimab and imdevimab together as a single intravenous infusion via pump or gravity (see Table 1, Table 2, Table 3 and Table 4).
- Clinically monitor patients during infusion and observe patients for at least 1 hour after infusion is complete.

#### For Subcutaneous Injection:

- Administer casirivimab and imdevimab using the co-formulated vial or using the individual vials by subcutaneous injection (see Table 5 and Table 6).
- Clinically monitor patients after injections and observe patients for at least 1 hour.

#### Dosage Adjustment in Specific Populations

No dosage adjustment is recommended in pregnant or lactating women and in patients with renal impairment [see Full EUA Prescribing Information, Use in Specific Populations (11)].

#### Preparation and Administration

There are TWO different formulations of REGEN-COV:

- Casirivimab and imdevimab co-formulated solution containing two antibodies in a 1:1 ratio in a vial.
- Casirivimab and imdevimab available as individual antibody solutions in separate vials supplied as follows:
  - Individual vials in individual cartons, or
  - $\circ$  together in a single carton (as referred to as a co-packaged carton), or
  - in a dose pack. The dose pack contains individual vials of casirivimab and imdevimab, configurations that may vary in vial size, strength and appearance and are available in dose pack configurations that include 2, 5, and 8 cartons [see Full EUA Prescribing Information, How Supplied/Storage and Handling (19)].

For treatment, intravenous infusion is strongly recommended. Subcutaneous injection is an alternative route of administration when intravenous infusion is not feasible and would lead to delay in treatment.

# For post-exposure prophylaxis, either subcutaneous injection or a travenous infusion can be used.

There are differences in the way the two formulations are prepared. Carefully follow the preparation procedures below.

- Casirivimab and imdevimab co-formana el solution in a vial and casirivimab or imdevimab as individual antibody solutions in separate 11.1 mL vials may be used to prepare more than one dose singulaneously is appropriate, either in intravenous bags or in syringes for subcutaneous injection. Discard any product remaining in the vial.
- Store unopened casiriving b and indevimab vials in a refrigerator at 2°C to 8°C (36°F to 46°F) in the original carton is protect from light. Unopened vials may be stored in the original carton at room temperature [up to 25°C (77°F)] and must be used within 30 days. If not used in the 30 days, discard vials.

#### Under the EUA a single-dose hal may be used to prepare more than one dose.

#### Preparation for Int. venous Infusion

For treatment, the preferred route of administration for casirivimab and imdevimab is by intravenous infusion after dilution.

Casirivimab and imdevimab solution for intravenous infusion should be prepared by a qualified healthcare professional using aseptic technique:

- 1. Remove the casirivimab and imdevimab vials from refrigerated storage and allow to equilibrate to room temperature for approximately 20 minutes before preparation. **Do not expose to direct heat. Do not shake the vials**.
- 2. Inspect casirivimab and imdevimab vials visually for particulate matter and discoloration prior to administration. Should either be observed, the vial must be discarded and replaced with a new vial.
  - The solution for each vial should be clear to slightly opalescent, colorless to pale yellow.

- Obtain a prefilled intravenous infusion bag containing either 50 mL, 100 mL, 150 mL, or 250 mL of either 0.9% Sodium Chloride Injection, USP or 5% Dextrose Injection, USP.
- 4. Withdraw the appropriate amount of casirivimab and imdevimab from each respective vial(s) and inject into a prefilled infusion bag containing either 0.9% Sodium Chloride Injection, USP or 5% Dextrose Injection, USP (see Table 1 and Table 2). If using one vial to prepare more than one infusion bag, then prepare all infusion bags at the same time. The product is preservative-free, therefore do not store unused solution in vial(s).
- 5. Gently invert infusion bag by hand approximately 10 times to mix. **Do not shake**.
- 6. This product is preservative-free and therefore, the diluted infusion solution should be administered immediately (see Table 3 and Table 4).
  - If immediate administration is not possible, store the diluted casirivimab and imdevimab infusion solution in the refrigerator between 2°C to 8°C (36°F to 46°F) for no more than 36 hours or at room temperature up to 25°C (77°F) for no more than 4 hours. If refrigerated, allow the infusion solution to equilibrate to room temperature for approximately 30 minutes price to administration.

Table 1:	Recommended Dilution Instructions for 50 mg of Sa rivimab and 600
	mg of Imdevimab for Intravenous Infusion

Size of Prefilled 0.9% Sodium Chloride or 5% Dextrose Infusion Bag	Preparing Using Co- Formulated Casirivinab Imdevimab Vial	Preparing Casirivimab and Imdevimab Using Individual Vials <sup>a</sup>
50 mL		<ul> <li>Add:</li> <li>5 mL of casirivimab (may use 2 vials of 2.5 mL OR 1 vial</li> </ul>
100 mL	Add 10 mL of co-formulated confiving and imdevimab (1 vial, into a prefilled 0.9%	<ul> <li>of 11.1 mL) and</li> <li>5 mL of imdevimab (may use</li> </ul>
150 mL	Sodium Chloride or 5% Dextrose infusion bag and administer as instructed below	2 vials of 2.5 mL OR 1 vial of 11.1 mL)
250 mL		and inject into a prefilled 0.9% Sodium Chloride or 5% Dextrose infusion bag and administer as instructed below

<sup>6</sup> 600 mg of casirivimab and 600 mg of imdevimab are added to the same infusion bag and administered together as a single intravenous infusion.

# Table 2:Recommended Dilution Instructions for 300 mg of Casirivimab and 300<br/>mg of Imdevimab for Intravenous Infusion for Repeat Dosing<sup>a</sup>

Size of Prefilled	Preparing Using Co-	Preparing Casirivimab and
0.9% Sodium	Formulated Casirivimab and	Imdevimab Using Individual
Chloride or 5%	Imdevimab Vial	Vials <sup>b</sup>

Dextrose Infusion Bag		
50 mL		Add: • 2.5 mL of casirivimab (may
100 mL	Add 5 mL of co-formulated casirivimab and imdevimab into a prefilled 0.9% Sodium Chloride or 5% Dextrose infusion bag and administer as instructed below	<ul> <li>use 1 vial of 2.5 mL OR 1 vial of 11.1 mL) and</li> <li>2.5 mL of imdevimab (may</li> </ul>
150 mL		use 1 vial of 2.5 mL OR 1 vial of 11.1 mL)
250 mL		and inject into a prefilled 0.9% Sodium Chloride or 5% Dextrose infusion bag and administer as instructed helow

<sup>a</sup> Subsequent repeat dosing every 4 weeks after initial 600 mg casiriving, and 00 mg indevimab dosing for the duration of ongoing exposure.

<sup>b</sup> 300 mg of casirivimab and 300 mg of imdevimab are added to the same incusion bag and administered together as a single intravenous infusion.

#### Administration by Intravenous Infusion

Casirivimab and imdevimab infusion solution should be administered by a qualified healthcare professional using aseptic technique.

- Gather the recommended materials for infution:
  - Polyvinyl chloride (PV), poryemylene (PE)-lined PVC, or polyurethane (PU) infusion set
  - In-line or ad on 0.2 mice polyethersulfone (PES) filter
  - Attach the infusice set to the intravenous bag.
- Prime the infusion s
- Administer the entire in Secton solution in the bag via pump or gravity through an intravenous line retaining a sterile, in-line or add-on 0.2-micron polyethersulfone (PES) filter (see Table 3 and Table 4). Due to potential overfill of prefilled saline bags, the entire refusion solution in the bag should be administered to avoid underdosage.
- The prepared infusion solution should not be administered simultaneously with any other medication. The compatibility of casirivimab and imdevimab injection with intravenous solutions and medications other than 0.9% Sodium Chloride Injection, USP or 5% Dextrose Injection, USP is not known.
- After infusion is complete, flush the tubing with either 0.9% Sodium Chloride Injection, USP or 5% Dextrose Injection, USP to ensure delivery of the required dose.
- Discard unused product.
- Clinically monitor patients during administration and observe patients for at least 1 hour after infusion is complete.

# Table 3:Recommended Administration Rate for 600 mg of Casirivimab and 600<br/>mg of Imdevimab for Intravenous Infusion

Size of Prefilled 0.9% Sodium Chloride or 5% Dextrose Infusion Bag used	Maximum Infusion Rate	Minimum Infusion Time
50 mL <sup>a</sup>	180 mL/hr	20 minutes
100 mL	310 mL/hr	21 minutes
150 mL	310 mL/hr	31 minutes
250 mL	310 mL/hr	50 minutes

<sup>a</sup> The minimum infusion time for patients administered casirivimab and imdevimab together using the 50 mL prefilled 0.9% Sodium Chloride or 5% Dextrose infusion bag must be at least 20 minutes to ensure safe use.

# Table 4:Recommended Administration Rate for 300 mg of Casirivimab and 300<br/>mg of Imdevimab for Intravenous Infusion for Repeat Dosing<sup>a</sup>

Size of Prefilled 0.9% Sodium Chloride or 5% Dextrose Infusion Bag used	Maximum Infusion Rate	Minimum Infusion Time
50 mL <sup>b</sup>	165 mL/hr	20 mi utes
100 mL	310 mL/hr	0 prinutes
150 mL	310 mL/hr	30 minutes
250 mL	310 mL/hr	49 minutes

<sup>a</sup> Subsequent repeat dosing every 4 weeks after initial 600 g ca irivinab and 600 mg imdevimab dosing for the duration of ongoing exposure.

<sup>b</sup> The minimum infusion time for patients administer or calciving b and imdevimab together using the 50 mL prefilled 0.9% Sodium Chloride or 5% Dextrose infusion base nusles at least 20 minutes to ensure safe use.

#### Preparation for Subcutaneous Injection

Remove the casirivimab and index real tial(s) from refrigerated storage and allow to equilibrate to room temperature for approximately 20 minutes before preparation. **Do not expose to direct heat. Do not nake the vials.** 

Inspect casirivinal and indeviate vial(s) visually for particulate matter and discoloration prior to administration bit 11 either be observed, the vial must be discarded and replaced with a new vial. The jolution for each vial should be clear to slightly opalescent, colorless to pale yellow.

- 1. Casirivimab and imdevimab should be prepared using the appropriate number of syringes (see Table 5 and Table 6). Obtain 3 mL or 5 mL polypropylene Luer Lock syringes with luer connection and 21-gauge 1½ inch transfer needles.
- Withdraw the appropriate amount of solution into each syringe (see Table 5 and Table 6). Prepare all syringes at the same time.
- 3. Replace the 21-gauge transfer needle with a 25-gauge or 27-gauge needle for subcutaneous injection.
- 4. This product is preservative-free and therefore, the prepared syringes should be administered immediately. If immediate administration is not possible, store the prepared casirivimab and imdevimab syringes in the refrigerator between 2°C to 8°C (36°F to 46°F) for no more than 24 hours, or at room temperature up to 25°C (77°F) for no more than 8 hours. If refrigerated, allow the syringes to equilibrate to room temperature for approximately 20 minutes prior to administration.

# Table 5:Preparation of 600 mg of Casirivimab and 600 mg of Imdevimab for<br/>Subcutaneous Injections

Prepare 600 mg of Casirivimab and 600 mg of Imdevimab	Preparation of 4 Syringes
Using Casirivimab and Imdevimab Co-formulated Vial	Withdraw 2.5 mL solution per syringe into FOUR separate syringes.
Using Casirivimab and Imdevimab Individual Vials	<ul> <li>Casirivimab: Withdraw 2.5 NL solution per syringe into TWO separate syringes.</li> <li>Imdevimab: Withdraw 2.5 ML solution per syringe into TWO separate syringes.</li> <li>For total of 4 syringes.</li> </ul>

Table 6:Preparation of 300 mg of Vasirivi hab and 300 mg of Imdevimab for<br/>Subcutaneous Injections for Repeat Dosing<sup>a</sup>

Prepare 300 mg of Casiriy mab and 300 mg of Imdeving o	Preparation of 2 Syringes
Using Casirivimal and Imdevimal Co-formulated Vial	Withdraw 2.5 mL solution per syringe into TWO separate syringes.
Using Casirivimab and Imdevimab Individual Vials	<ul> <li>Casirivimab: Withdraw 2.5 mL solution into ONE syringe.</li> <li>Imdevimab: Withdraw 2.5 mL solution into ONE syringe.</li> </ul>
	For total of 2 syringes.

<sup>a</sup> Subsequent repeat dosing every 4 weeks after initial 600 mg casirivimab and 600 mg imdevimab dosing for the duration of ongoing exposure.

#### Administration for Subcutaneous Injection

- For the administration of 600 mg of casirivimab and 600 mg of imdevimab, gather 4 syringes (see Table 5) and prepare for subcutaneous injections.
- For the administration of 300 mg of casirivimab and 300 mg of imdevimab, gather 2 syringes (see Table 6) and prepare for subcutaneous injections.
- Administer the subcutaneous injections consecutively, each at a different injection site, into the thigh, back of the upper arm, or abdomen, except for 2 inches (5 cm) around the navel. The waistline should be avoided.
- When administering the subcutaneous injections, it is recommended that providers use different quadrants of the abdomen or upper thighs or back of the upper arms to space apart each 2.5 mL subcutaneous injection of casirivimab and imdevimab. DO NOT inject into skin that is tender, damaged, bruised, or scarred.
- Clinically monitor patients after injections and observe patients for at least 1 hour.

#### Storage

Store unopened casirivimab and imdevimab vials in a refrigerational 2°C to 8°C (36°F to 46°F) in the original carton to protect from light. Unopened stals now be sored in the original carton at room temperature [up to 25°C (77°F)] and must be total within 30 days. If not used in the 30 days, discard vials.

#### Warnings

There are limited clinical data available for CEO. W-COV (casirivimab and imdevimab). Serious and unexpected adverse events may occur b at have not been previously reported with REGEN-COV use.

#### Hypersensitivity Including Anaphylaxis and Infusion-Related Reactions

Serious hypersensitivity raction, including anaphylaxis, have been observed with administration of REGEN SCV (casisivimab and imdevimab). If signs or symptoms of a clinically significant as ensitivity reaction or anaphylaxis occur, immediately discontinue administration are initive appropriate medications and/or supportive therapy.

Infusion-related reactions, occurring during the infusion and up to 24 hours after the infusion, have been observed with administration of REGEN-COV. These reactions may be severe or life-threatening.

Signs and symptoms of infusion-related reactions may include:

• fever, difficulty breathing, reduced oxygen saturation, chills, fatigue, arrhythmia (e.g., atrial fibrillation, tachycardia, bradycardia), chest pain or discomfort, weakness, altered mental status, nausea, headache, bronchospasm, hypotension, hypertension, angioedema, throat irritation, rash including urticaria, pruritus, myalgia, vasovagal reactions (e.g., pre-syncope, syncope), dizziness, and diaphoresis.

Consider slowing or stopping the infusion and administer appropriate medications and/or supportive care if an infusion-related reaction occurs.

Hypersensitivity reactions occurring more than 24 hours after the infusion have also been reported with the use of REGEN-COV under Emergency Use Authorization.

#### Clinical Worsening After REGEN-COV Administration

Clinical worsening of COVID-19 after administration of REGEN-COV has been reported and may include signs or symptoms of fever, hypoxia or increased respiratory difficulty, arrhythmia (e.g., atrial fibrillation, tachycardia, bradycardia), fatigue, and altered mental status. Some of these events required hospitalization. It is not known if these events were related to REGEN-COV use or were due to progression of COVID-19.

#### Limitations of Benefit and Potential for Risk in Patients with Severe COVID-19

Monoclonal antibodies, such as REGEN-COV, may be associated with worse clinical outcomes when administered to hospitalized patients with COVID-19 requiring high flow oxygen or mechanical ventilation. Therefore, REGEN-COV is not authorized for use in patients *[see Limitations of Authorized Use (1.1)]*:

- who are hospitalized due to COVID-19, OR
- $\circ$  who require oxygen therapy due to COVID-19,  $\circ$
- who require an increase in baseline oxygen flow randue to COVID-19 in those on chronic oxygen therapy due to underlying non-COVID-19 related comorbidity.

#### Side Effects

Adverse events have been reported with RECEN COV (casirivimab and imdevimab) [see Full EUA Prescribing Information, Clinic al Trials Experience (6.1)].

Additional adverse events associated with ASGEP-COV, some of which may be serious, may become apparent with more wides read use.

### INSTRUCTIONS FOR FLALTH CARE PROVIDERS

As the health care precider, you must communicate to your patient or parent/caregiver, as age appropriate, information consistent with the "Fact Sheet for Patients, Parents and Caregivers" (and royace appropriate py of the Fact Sheet) prior to the patient receiving REGEN-COV (cash vimab and imdevimab), including:

- FDA has authorized the emergency use of REGEN-COV (casirivimab and imdevimab) co-formulated product and REGEN-COV (casirivimab and imdevimab) supplied as individual vials to be administered together, for the treatment of mild to moderate COVID-19 in adult and pediatric patients (12 years of age and older weighing at least 40 kg) with positive results of direct SARS-CoV-2 testing, and who are at high risk for progression to severe COVID-19, including hospitalization or death [see Limitations of Authorized Use (1.1)].
- FDA has authorized the emergency use of REGEN-COV (casirivimab and imdevimab) co-formulated product and REGEN-COV (casirivimab and imdevimab) supplied as individual vials to be administered together, in adult and pediatric individuals (12 years of age and older weighing at least 40 kg) for post-exposure prophylaxis of COVID-19 in individuals who are at high risk for progression to severe COVID-19, including hospitalization or death, and are:

- not fully vaccinated<sup>2</sup> or who are not expected to mount an adequate immune response to complete SARS-CoV-2 vaccination (for example, individuals with immunocompromising conditions including those taking immunosuppressive medications<sup>3</sup>) and
  - have been exposed to an individual infected with SARS-CoV-2 consistent with close contact criteria per Center for Disease Control and Prevention (CDC)<sup>4</sup> or
  - who are at high risk of exposure to an individual infected with SARS-CoV-2 because of occurrence of SARS-CoV-2 infection in other individuals in the same institutional setting (for example, nursing homes, prisons) [see Limitations of Authorized Use (1.2)].
- The patient or parent/caregiver has the option to accept or refuse REGEN-COV.
- The significant known and potential risks and benefits of REGEN-COV, and the extent to which such risks and benefits are unknown.
- Information on available alternative treatments and the risks and benefits of those alternatives, including clinical trials.
- Patients treated with REGEN-COV should continue to suf-isolate and use infection control measures (e.g., wear mask, isolate, social distance, woid shuring personal items, clean and disinfect "high touch" surfaces, and frequent andwashing) according to CDC guidelines.

For information on clinical trials that are testing the use of RECZN-COV related to COVID-19, please see <u>www.clinicaltrials.gov</u>.

# MANDATORY REQUIREMENTS FCR REGEN-COV UNDER EMERGENCY USE AUTHORIZATION:

In order to mitigate the risks of using the unapproved product under EUA and to optimize the potential benefit of REGEN-COV (calirivinab and imdevimab) co-formulated product and REGEN-COV (calirivinab and imdevimab) supplied as individual vials to be administered together, the following items are required. Use of REGEN-COV under this EUA is limited to the relowing (all requirements **must** be met):

- 1. Treatment of raid to moderate COVID-19 in adult and pediatric patients (12 years of age and older veighing at least 40 kg) with positive results of direct SARS-CoV-2 viral testing and who are at high risk for severe COVID-19, including hospitalization or death [see Limitations of Authorized Use (1.1)].
- 2. Post-exposure prophylaxis of COVID-19 in adult and pediatric individuals (12 years of age and older weighing at least 40 kg) who are at high risk for progression to severe COVID-19, including hospitalization or death, and are:
  - a. not fully vaccinated<sup>2</sup> or who are not expected to mount an adequate immune response to complete SARS-CoV-2 vaccination (for example, individuals with immunocompromising conditions including those taking immunosuppressive medications<sup>3</sup>) and
    - have been exposed to an individual infected with SARS-CoV-2 consistent with close contact criteria per Center for Disease Control and Prevention (CDC)<sup>4</sup> or
    - who are at high risk of exposure to an individual infected with SARS-CoV-2 because of occurrence of SARS-CoV-2 infection in

other individuals in the same institutional setting (for example, nursing homes, prisons) [see Limitations of Authorized Use (1.2)].

- 3. As the health care provider, communicate to your patient or parent/caregiver, as age appropriate, information consistent with the "Fact Sheet for Patients, Parents and Caregivers" prior to the patient receiving REGEN-COV. Health care providers (to the extent practicable given the circumstances of the emergency) must document in the patient's medical record that the patient/caregiver has been:
  - a. Given the "Fact Sheet for Patients, Parents and Caregivers",
  - b. Informed of alternatives to receiving REGEN-COV, and
  - c. Informed that REGEN-COV is an unapproved drug that is authorized for use under this Emergency Use Authorization.
- 4. Patients with known hypersensitivity to any ingredient of REGEN-COV must not receive REGEN-COV.
- 5. The prescribing health care provider and/or the provider's designee are/is responsible for mandatory reporting of all medication error and erious adverse events\* potentially related to REGEN-COV treatment within 7 calcudar days from the onset of the event. The reports must include unique identifiers and the words "REGEN-COV use for COVID-19 under Emerger by Use Automization (EUA)" in the description section of the report.
  - Submit adverse event reports to FDA HedWatch using one of the following methods:
    - Complete and submittine a portionline: www.fda.gov/med.ratch/rep.rt.htm, or
    - Complete and submit a postage-paid FDA Form 3500 (<u>https://www.fd.gov.or/i/a/76299/download</u>) and return by:
       Mil to MidWatch, 5600 Fishers Lane, Rockville, MD 20852-578 or
      - Fa (1-800-FDA-0178), or
      - Call-200-FDA-1088 to request a reporting form
    - boliced reports must include in the field name, "Describe Event, Poblem, or Product Use/Medication Error" a statement
    - REGEN-COV use for COVID-19 under Emergency Use Authorization (EUA)."

\*Serious Adverse Events are defined as:

- death;
- a life-threatening adverse event;
- inpatient hospitalization or prolongation of existing hospitalization;
- a persistent or significant incapacity or substantial disruption of the ability to conduct normal life functions;
- a congenital anomaly/birth defect;
- a medical or surgical intervention to prevent death, a life-threatening event, hospitalization, disability, or congenital anomaly.
- 6. The prescribing health care provider and/or the provider's designee is/are responsible for mandatory responses to requests from FDA for information about adverse events and medication errors following receipt of REGEN-COV.

#### 7. OTHER REPORTING REQUIREMENTS

- Healthcare facilities and providers must report therapeutics information and utilization data through HHS Protect, Teletracking or National Healthcare Safety Network (NHSN) as directed by the U.S. Department of Health and Human Services.
- In addition, please provide a copy of all FDA MedWatch forms to: Regeneron Pharmaceuticals, Inc Fax: 1-888-876-2736
   E-mail: medical.information@regeneron.com Or call Regeneron Pharmaceuticals at 1-844-734-6643 to report adverse events.

#### APPROVED AVAILABLE ALTERNATIVES

Veklury (remdesivir) is FDA-approved for the treatment of CO -19 in lults and pediatric patients (12 years of age and older weighing at least 40 ks ositive results of with direct SARS-CoV-2 viral testing, who are not hospitalize ive m d-to-moderate and) COVID-19, and who are at high risk for progression **D**-19, including COVhospitalization or death. Veklury is administered via fusion for a total itravei treatment duration of 3 days.

Although Veklury is an approved alternative an emerge of mild-to-moderate COVID-19 in adults and pediatric patients (12 years of age and odler Veighing at least 40 kg) with positive results of direct SARS-CoV-2 viral testing, and who are at high risk for progression to severe COVID-19, including hospitalization of death. FDA does not consider Veklury to be an adequate alternative to REGEN COV for this authorized use because it may not be feasible or practical for certain patients (ag., negatives a 3-day treatment duration).

There is no adequate, approverland available alternative to REGEN-COV (casirivimab and imdevimab) co-form bated product and REGEN-COV (casirivimab and imdevimab) supplied as individual vials to be dminimum to together, for post-exposure prophylaxis of COVID-19 in individuals whether and individuals whether and individuals whether and individuals for progression to severe COVID-19, including hospitalization or death, and are:

- not fully vaccinated<sup>2</sup> or who are not expected to mount an adequate immune response to complete SARS-CoV-2 vaccination (for example, individuals with immunocompromising conditions including those taking immunosuppressive medications<sup>3</sup>) and
  - have been exposed to an individual infected with SARS-CoV-2 consistent with close contact criteria per CDC<sup>4</sup> or
  - who are at high risk of exposure to an individual infected with SARS-CoV-2 because of occurrence of SARS-CoV-2 infection in other individuals in the same institutional setting (for example, nursing homes, prisons) [see Limitations of Authorized Use (1.2)].

Additional information on COVID-19 treatments can be found at <u>https://www.cdc.gov/coronavirus/2019-ncov/index.html</u>. The health care provider should visit <u>https://clinicaltrials.gov/</u> to determine whether the patient may be eligible for enrollment in a clinical trial.

#### AUTHORITY FOR ISSUANCE OF THE EUA

The Secretary of the Department of Health and Human Services (HHS) has declared a public health emergency that justifies the emergency use of drugs and biological products during the COVID-19 pandemic.

FDA has issued this EUA, requested by Regeneron Pharmaceuticals, Inc. for the <u>unapproved</u> <u>product</u>, REGEN-COV (casirivimab and imdevimab) co-formulated product and REGEN-COV (casirivimab and imdevimab) supplied as individual vials to be administered together, for the treatment of mild to moderate COVID-19 in adult and pediatric patients (12 years of age and older weighing at least 40 kg) with positive results of direct SARS-CoV-2 viral testing and who are at high risk for progression to severe COVID-19, including hospitalization or death.<sup>6</sup> As a health care provider, you must comply with the mandatory requirements of the EUA (see above).

or the unapproved FDA has issued this EUA, requested by Regeneron Pharmaceut als. Inc. l produ t and product, REGEN-COV (casirivimab and imdevimab) co-for ulai REGEN-COV (casirivimab and imdevimab) supplied as in o be administered nvidual together in adult and pediatric individuals (12 years of a older weighing at least 40 kg) and for post-exposure prophylaxis of COVID-19 in indiv at high risk for luals ho ar progression to severe COVID-19, including hospitalisation or th, and are:

- not fully vaccinated<sup>2</sup> or who are not appreted to mount an adequate immune response to complete SARS-CoV-2 vaccination (for example, individuals with immunocompromising conditions including hose taking immunosuppressive medications<sup>3</sup>) and
  - have been exposed to an individual infected with SARS-CoV-2 consistent with close corract chargin er Centers for Disease Control and Prevention (CDC)<sup>4</sup> or who are at sight sk of exposure to an individual infected with SARS-CoV-2 because of occurrence of SARS-CoV-2 infection in other individuals in the same instruction setting (for example, nursing homes, prisons) [see

*Lin itations of thuthorized Use (1.2)*].

Although limited scient fic information is available, based on the totality of the scientific evidence available to date, it is reasonable to believe that REGEN-COV (casirivimab and imdevimab) co-formulated product and REGEN-COV (casirivimab and imdevimab) supplied as individual vials to be administered together, may be effective for the treatment of COVID-19 or for post-exposure prophylaxis of COVID-19 in individuals as specified in this Fact Sheet. You may be contacted and asked to provide information to help with the assessment of the use of the product during this emergency.


This EUA for REGEN-COV will end when the Secretary determines that the circumstances justifying the EUA no longer exist or when there is a change in the approval status of the product such that an EUA may no longer be needed.

<sup>&</sup>lt;sup>6</sup> The health care provider should visit <u>https://clinicaltrials.gov/</u> to determine whether there is an active clinical trial for the product in this disease/condition and whether enrollment of the patient(s) in a clinical trial is more appropriate than product use under this EUA.

#### **CONTACT INFORMATION**

For additional information visit <u>www.REGENCOV.com</u> If you have questions, please contact Regeneron at 1-844-734-6643.

#### END SHORT VERSION FACT SHEET Long Version Begins on Next Page



#### FULL EUA PRESCRIBING INFORMATION

FULL EUA PRESCRIBING INFORMATION:	11 USE IN SPECIFIC POPULATIONS
CONTENTS*	11.1 Pregnancy
1 AUTHORIZED USE	11.2 Lactation
1.1 TREATMENT	11.3 Pediatric Use
1.2 POST-EXPOSURE PROPHYLAXIS	11.4 Geriatric Use
2 DOSAGE AND ADMINISTRATION	11.5 Renal Impairment
2.1 Patient Selection	11.6 Hepatic Impairment
2.2 Dosage	11.7 Other Specific Populations
2.3 Dose Adjustment in Specific Populations	12 OVERDOSAGE
2.4 Dose Preparation and Administration	13 PRODUCT DESCRIPTION
3 DOSAGE FORMS AND STRENGTHS	14 CLINICAL PHARMACOLOGY
4 CONTRAINDICATIONS	14.1 Mechanism of Action
5 WARNINGS AND PRECAUTIONS	14.2 Pharmacodynamics
5.1 Hypersensitivity including Anaphylaxis and	14.3 Pharmacokinetics
Infusion-Related Reactions	15 MICROBIOLOGY
5.2 Clinical Worsening After REGEN-COV Administration	16 NONCLINICAL TOXICOLOGY
5.3 Limitations of Benefit and Potential for Risk in Patients	17 ANIMAL PHARMACOLOGIC AND EFFICACY DATA
with Severe COVID-19	18 CLINICAL TRIAL RESULTS AND SUPPORTING DATA FOR EUA
6 OVERALL SAFETY SUMMARY	18.1 Treatment of Moderate COVID-19 (COV-2067)
6.1 Clinical Trials Experience	18.2 Post-expensive Prophy vis of COVID-19 (COV-2069)
7 PATIENT MONITORING RECOMMENDATIONS	19 HOW SUPPL D/STORAC AND HANDLING
8 ADVERSE REACTIONS AND MEDICATION ERRORS	20 PATIENT COUNTELING FORMATION
REPORTING REQUIREMENTS AND INSTRUCTIONS	21 CONTACT INFORMATY N
9 OTHER REPORTING REQUIREMENTS	* Sections or subjections writted from the full prescribing information are
10 DRUG INTERACTIONS	notlist

### **1 AUTHORIZED USE**

### **1.1 TREATMENT**

REGEN-COV (casirivimab and imdevinab) to-formulated product and REGEN-COV (casirivimab and imdevinab) supplied as individual vials to be administered together, is authorized for use under an EU/9 for the treatment of mild to moderate COVID-19 in adult and pediatric patients (12 years of age and older weighing at least 40 kg) with positive results of direct SARS-CoV-2 viral testing and who are at high risk for progression to severe COVID-19, including hospitalization order.

#### Limitations of Authorized Use-

- REGEN-COV is not authorized for treatment of mild to moderate COVID-19 in geographic regions where infection is likely to have been caused by a non-susceptible SARS-CoV-2 variant based on available information such as variant susceptibility to this drug and regional variant frequency.
  - FDA's determination and any updates will be available at: <u>https://www.fda.gov/emergency-preparedness-and-response/mcm-legal-</u> <u>regulatory-and-policy-framework/emergency-use-authorization#coviddrugs</u>.<sup>7</sup>
- REGEN-COV (casirivimab and imdevimab) is not authorized for use in patients:
  - who are hospitalized due to COVID-19, OR
  - who require oxygen therapy due to COVID-19, OR

<sup>&</sup>lt;sup>7</sup> FDA will monitor conditions to determine whether use in a geographic region is consistent with this scope of authorization, referring to available information, including information on variant susceptibility *[see Microbiology/Resistance Information (15)]*, and CDC regional variant frequency data available at: <u>https://covid.edc.gov/covid-data-tracker/#variant-proportions</u>.

- who require an increase in baseline oxygen flow rate due to COVID-19 in those on chronic oxygen therapy due to underlying non-COVID-19 related comorbidity.
- Monoclonal antibodies, such as REGEN-COV, may be associated with worse clinical outcomes when administered to hospitalized patients with COVID-19 requiring high flow oxygen or mechanical ventilation *[see Warnings and Precautions (5.2)]*.

### **1.2 POST-EXPOSURE PROPHYLAXIS**

REGEN-COV (casirivimab and imdevimab) co-formulated product and REGEN-COV (casirivimab and imdevimab) supplied as individual vials to be administered together, is authorized for use under an EUA for the post-exposure prophylaxis of COVID-19 in adult and pediatric individuals (12 years of age and older weighing at least 40 kg) who are at high risk for progression to severe COVID-19, including hospitalization or death, and are:

- not fully vaccinated<sup>8</sup> or who are not expected to mount an idequate immune response to complete SARS-CoV-2 vaccination (for example, individuals with immunocompromising conditions including those taking immunosoppressive medications<sup>9</sup>) and
  - have been exposed to an individual infected vian SAPS-CoV-2 consistent with close contact criteria per Centers for Di ease Control and Prevention (CDC)<sup>10</sup> or
  - who are at high risk of exposure to a individual infected with SARS-CoV-2 because of occurrence of SARS G.V-2 infection in other individuals in the same institutional setting (for example, numing nomes, prisons).

#### Limitations of Authorized Use

- REGEN-COV is not autiorized for lost-exposure prophylaxis of COVID-19 in geographic regions where exposure is likely to have been to a non-susceptible SARS-CoV-2 variant, based on vailable information including variant susceptibility to this drug and regional variant frequency.
  - FDA's externitiation and any updates will be available at: <u>https://www.ada.gov/emergency-preparedness-and-response/mcm-legal-regulatory-and-policy-ft-nework/emergency-use-authorization#coviddrugs</u>.<sup>11</sup>
- Post-exposure prophylaxis with REGEN-COV (casirivimab and imdevimab) is not a substitute for vaccination against COVID-19.

<sup>&</sup>lt;sup>8</sup> Individuals are considered to be fully vaccinated 2 weeks after their second vaccine dose in a 2-dose series (such as the Pfizer or Moderna vaccines), or 2 weeks after a single-dose vaccine (such as Johnson & Johnson's Janssen vaccine). See this website for more details: <u>https://www.cdc.gov/coronavirus/2019-ncov/vaccines/fully-vaccinated.html#vaccinated</u>

<sup>&</sup>lt;sup>9</sup> See this website for more details: <u>https://www.cdc.gov/coronavirus/2019-ncov/science/science-briefs/fully-vaccinated-people.html</u>

<sup>&</sup>lt;sup>10</sup> Close contact with an infected individual is defined as: being within 6 feet for a total of 15 minutes or more, providing care at home to someone who is sick, having direct physical contact with the person (hugging or kissing, for example), sharing eating or drinking utensils, or being exposed to respiratory droplets from an infected person (sneezing or coughing, for example). See this website for additional details: <a href="https://www.cdc.gov/coronavirus/2019-ncov/if-you-are-sick/quarantine.html">https://www.cdc.gov/coronavirus/2019-ncov/if-you-are-sick/quarantine.html</a>

<sup>&</sup>lt;sup>11</sup> FDA will monitor conditions to determine whether use in a geographic region is consistent with this scope of authorization, referring to available information, including information on variant susceptibility [*see Microbiology/Resistance Information* (15)], and CDC regional variant frequency data available at: <u>https://covid.edc.gov/covid-data-tracker/#variant-proportions</u>.

• REGEN-COV (casirivimab and imdevimab) is not authorized for pre-exposure prophylaxis for prevention of COVID-19.

# **2 DOSAGE AND ADMINISTRATION**

### 2.1 Patient Selection

The optimal dosing regimen for treatment of COVID-19 has not yet been established. The recommended dosing regimen may be updated as data from clinical trials become available.

#### Patient Selection for Treatment and Post-Exposure Prophylaxis

#### Treatment:

This section provides essential information on the unapproved product REGEN-COV (casirivimab and imdevimab) co-formulated product and REGEN/COV (asirivimab and imdevimab) supplied as individual vials to be administered together. for the treatment of adult and pediatric patients (12 years of age and older weighing an east 40 kg) with positive results of direct SARS-CoV-2 viral testing, and who are at high risk for progression to severe COVID-19, including hospitalization or death [see Limitations of Author ed U.c. (1.1)].

#### Post-Exposure Prophylaxis:

This section provides essential information or the mapproved product, REGEN-COV (casirivimab and imdevimab) co-formulated product and REGEN-COV (casirivimab and imdevimab) supplied in individual vials to be administered together, in adult and pediatric individuals (12 years of age and older weighing the ast 40 kg) for the post-exposure prophylaxis of COVID-19 in individuals who are at high risk for progression to severe COVID-19, including hospitalization or death, and are.

- not fully vaccinated<sup>2</sup> or who are not expected to mount an adequate immune response to complete SARS-CoV-maccinction (for example, individuals with immunocompromising conditions including those taking immunosuppressive medications<sup>2</sup> (and
  - have been exposed to an individual infected with SARS-CoV-2 consistent with close contact criteria per Centers for Disease Control and Prevention (CDC)<sup>4</sup> or
  - who are at high risk of exposure to an individual infected with SARS-CoV-2 because of occurrence of SARS-CoV-2 infection in other individuals in the same institutional setting (for example, nursing homes, prisons) [see Limitations of Authorized Use (1.2)].

The following medical conditions or other factors may place adults and pediatric patients (age 12-17 years and weighing at least 40 kg) at higher risk for progression to severe COVID-19:

- Older age (for example, age  $\geq 65$  years of age)
- Obesity or being overweight (for example, BMI >25 kg/m<sup>2</sup>, or if age 12-17, have BMI ≥85th percentile for their age and gender based on CDC growth charts, <a href="https://www.cdc.gov/growthcharts/clinical\_charts.htm">https://www.cdc.gov/growthcharts/clinical\_charts.htm</a>)
- Pregnancy
- Chronic kidney disease

- Diabetes
- Immunosuppressive disease or immunosuppressive treatment
- Cardiovascular disease (including congenital heart disease) or hypertension
- Chronic lung diseases (for example, chronic obstructive pulmonary disease, asthma [moderate-to-severe], interstitial lung disease, cystic fibrosis and pulmonary hypertension)
- Sickle cell disease
- Neurodevelopmental disorders (for example, cerebral palsy) or other conditions that confer medical complexity (for example, genetic or metabolic syndromes and severe congenital anomalies)
- Having a medical-related technological dependence (for example, tracheostomy, gastrostomy, or positive pressure ventilation (not related to COVID-19))

Other medical conditions or factors (for example, race or ethnicity) provialso place individual patients at high risk for progression to severe COVID-19 and authorization of REGEN-COV under the EUA is not limited to the medical conditions or factors inted above.

For additional information on medical conditions and factors as ociated with increased risk for progression to severe COVID-19, see the CDC website <a href="http://www.cdc.gov/coronavirus/2019-ncov/need-extra-precautions/people-with-medical-conditions.html">http://www.cdc.gov/coronavirus/2019-ncov/need-extra-precautions/people-with-medical-conditions.html</a>. Healthcare providers should consider the benefit-risk for an individual patient.

### 2.2 Dosage

#### Treatment:

The dosage in adult and pediatric patients (1) years of age and older weighing at least 40 kg) is 600 mg of casirivimab and 600 mg of imdevines administered together as a single intravenous infusion or by subcutaneous njection. Casirivimab and imdevimab should be given together as soon as possible after a positive riral text for SARS-CoV-2 and within 10 days of symptom onset.

#### Post-Exposure Proph Naxi

The dosage in adult and rediatric individuals (12 years of age and older weighing at least 40 kg) is 600 mg of casirivimab ad 600 mg of imdevimab administered by subcutaneous injection or together as a single intravenous infusion. Casirivimab and imdevimab should be given together as soon as possible following exposure to SARS-CoV-2.

For individuals whom repeat dosing is determined to be appropriate for ongoing exposure to SARS-CoV-2 for longer than 4 weeks and who are not expected to mount an adequate immune response to complete SARS-CoV-2 vaccination, the initial dose is 600 mg of casirivimab and 600 mg of imdevimab by subcutaneous injection or intravenous infusion followed by subsequent repeat dosing of 300 mg of casirivimab and 300 mg of imdevimab by subcutaneous injection or intravenous infusion followed by subcutaneous injection or intravenous infusion followed by subcutaneous injection or intravenous infusion once every 4 weeks for the duration of ongoing exposure.

#### For Intravenous Infusion:

- Casirivimab and imdevimab solution co-formulated in a vial and in individual vials, including co-packaged carton and dose pack, must be diluted prior to intravenous administration.
- Administer casirivimab and imdevimab together as a single intravenous infusion via pump or gravity (see Table 1, Table 2, Table 3 and Table 4).
- Clinically monitor patients during infusion and observe patients for at least 1 hour after infusion is complete.

For Subcutaneous Injection:

- Administer casirivimab and imdevimab using the co-formulated vial or using the individual vials by subcutaneous injection (see Table 5 and Table 6).
- Clinically monitor patients after injections and observe patients for at least 1hour.

### 2.3 Dose Adjustment in Specific Populations

Pregnancy or Lactation

No dosage adjustment is recommended in pregnant or lac ting vomen *[see Use in Specific Populations (11.1, 11.2)]*. Pediatric Use

No dosage adjustment is recommended in periods parents who weigh at least 40 kg and are older than 12 years of age. REGEN-COV (asirivim b and imdevimab) is not recommended for pediatric patients weighing less than 40 kg is those less than 12 years of age [see Use in Specific Populations (11.3)].

Renal Impairment

No dosage adjustment is recommended in patients with renal impairment [see Use in Specific Populations (11.5)].

### 2.4 Dose Preparation and Administration

There are TWO different formulations of REGEN-COV:

- Casirivimab and imdevimab co-formulated solution containing two antibodies in a 1:1 ratio in a vial.
- Casirivimab and imdevimab available as individual antibody solutions in separate vials supplied as follows:
  - Individual vials in individual cartons, or
  - o together in a single carton (also referred to as a co-packaged carton), or
  - in a dose pack. The dose pack contains individual vials of casirivimab and imdevimab, configurations that may vary in vial size, strength and appearance and are available in dose pack configurations that include 2, 5, and 8 cartons [see Full EUA Prescribing Information, How Supplied/Storage and Handling (19)].

# For treatment, intravenous infusion is strongly recommended. Subcutaneous injection is an alternative route of administration when intravenous infusion is not feasible and would lead to delay in treatment.

# For post-exposure prophylaxis, either subcutaneous injection or intravenous infusion can be used.

There are differences in the way the two formulations are prepared. Carefully follow the preparation procedures below.

- Casirivimab and imdevimab co-formulated solution in a vial and casirivimab or imdevimab as individual antibody solutions in separate 11.1 mL vials may be used to prepare more than one dose simultaneously as appropriate, either in intravenous bags or in syringes for subcutaneous injection. Discard any product <u>remaining</u> in the vial.
- Store unopened casirivimab and imdevimab vials in a refrigerator of 2°C to 8°C (36°F to 46°F) in the original carton to protect from light. Unopenervials may be stored in the original carton at room temperature [up to 25°C (770°)] and must be used within 30 days. If not used in the 30 days, discard vials.

#### Under the EUA, a single-dose vial may be used to prepare more than one dose.

#### **Preparation for Intravenous Infusion**

For treatment, the preferred route of administration for casirivimab and imdevimab is by intravenous infusion after dilution.

Casirivimab and imdevimab solution for incavenous infusion should be prepared by a qualified healthcare professional using associate technique:

- 1. Remove the exsirivi hab all indevimab vials from refrigerated storage and allow to equilibrate to poor temperature for approximately 20 minutes before preparation. **Do not expose to direct eat. Do not shake the vials**.
- 2. Inspect casirivimation and imdevimation vials visually for particulate matter and discoloration prior to administration. Should either be observed, the vial must be discarded and replaced with a new vial.
  - The solution for each vial should be clear to slightly opalescent, colorless to pale yellow.
- 3. Obtain a prefilled intravenous infusion bag containing either 50 mL, 100 mL, 150 mL, or 250 mL of either 0.9% Sodium Chloride Injection, USP or 5% Dextrose Injection, USP.
- 4. Withdraw the appropriate amount of casirivimab and imdevimab from each respective vial(s) and inject into a prefilled infusion bag containing either 0.9% Sodium Chloride Injection, USP or 5% Dextrose Injection, USP, (see Table 1 and Table 2). If using one vial to prepare more than one infusion bag, then prepare all infusion bags at the same time. The product is preservative-free, therefore do not store unused solution in vial(s).
- 5. Gently invert infusion bag by hand approximately 10 times to mix. **Do not shake**.

- 6. This product is preservative-free and therefore, the diluted infusion solution should be administered immediately (see Table 3 and Table 4).
  - If immediate administration is not possible, store the diluted casirivimab and imdevimab infusion solution in the refrigerator between 2°C to 8°C (36°F to 46°F) for no more than 36 hours or at room temperature up to 25°C (77°F) for no more than 4 hours. If refrigerated, allow the infusion solution to equilibrate to room temperature for approximately 30 minutes prior to administration.

# Table 1:Recommended Dilution Instructions for 600 mg of Casirivimab and 600 mg<br/>of Imdevimab for Intravenous Infusion

Size of Prefilled 0.9% Sodium Chloride or 5% Dextrose Infusion Bag	Preparing Using Co-Formulated Casirivimab and Imdevimab Vial	Preparing Casirivimab and Imdevimab Using Individual Vials <sup>a</sup>
50 mL		Add. 5 mL of casirivimab (may use 2 vials of 2.5
100 mL	Add 10 mL of co-formulated casirivimab and imaginab (1	<ul> <li>mL OR 1 vial of 11.1 mL) and</li> <li>5 mL of imdevimab</li> </ul>
150 mL	vial) into a prefilled 0.9% Sodium Chloride or 5% Dextrose infusion bag and administer as instructed bolow	(may use 2 vials of 2.5 mL OR 1 vial of 11.1 mL)
250 mL		and inject into a prefilled 0.9% Sodium Chloride or 5% Dextrose infusion bag and administer as instructed below

<sup>a</sup> 600 mg of casirivimab and 600 mg of imdevimab are added to the same infusion bag and administered together as a single intravenous infusion.

# Table 2:Recommended Dilution Instructions for 300 mg of Casirivimab and 300 mg<br/>of Imdevimab for Intravenous Infusion for Repeat Dosing<sup>a</sup>

Size of Prefilled 0.9%	Preparing Using Co-Formulated	Preparing Casirivimab
Sodium Chloride or 5%	Casirivimab and Imdevimab	and Imdevimab Using
Dextrose Infusion Bag	Vial	Individual Vials <sup>b</sup>
50 mL	Add 5 mL of co-formulated casirivimab and imdevimab into a prefilled 0.9% Sodium Chloride or	<ul> <li>Add:</li> <li>2.5 mL of casirivimab (may use 1 vial of 2.5</li> </ul>

100 mL	5% Dextrose infusion bag and administer as instructed below	mL OR 1 vial of 11.1 mL) and
		• 2.5 mL of imdevimab (may use 1 vial of 2.5
150 mL		mL OR 1 vial of 11.1 mL)
250 mL		and inject into a prefilled 0.9% Sodium Chloride or 5% Dextrose infusion bag and administer as instructed below

<sup>a</sup> Subsequent repeat dosing every 4 weeks after initial 600 mg casirivimab an 600 mg in devimab dosing for the duration of ongoing exposure.

<sup>b</sup> 300 mg of casirivimab and 300 mg of imdevimab are added to the same infusion us and administered together as a single intravenous infusion.

#### Administration by Intravenous Infusion

Casirivimab and imdevimab infusion solution should be administered by a qualified healthcare professional using aseptic technique.

- Gather the recommended materials or infusion:
  - Polyvinyl chloride (PVC) povethyle (PE)-lined PVC, or polyurethane (PU) infusion set
  - In-line or add-on 0.5 picrol polyethersulfone (PES) filter
- Attach the infusion set to the intra-clous bag.
- Prime the infusion s
- Administer the entire indision folution in the bag via pump or gravity through an intravenous line containing esterile, in-line or add-on 0.2-micron polyethersulfone (PES) filter (see Table 3 and table 4). Due to potential overfill of prefilled saline bags, the entire infusion solution in the bag should be administered to avoid underdosage.
- The prepared infusion solution should not be administered simultaneously with any other medication. The compatibility of casirivimab and imdevimab injection with intravenous solutions and medications other than 0.9% Sodium Chloride Injection, USP or 5% Dextrose Injection, USP is not known.
- After infusion is complete, **flush the tubing** with either 0.9% Sodium Chloride Injection, USP or 5% Dextrose Injection, USP to ensure delivery of the required dose.
- Discard unused product.
- Clinically monitor patients during administration and observe patients for at least 1 hour after infusion is complete.

# Table 3:Recommended Administration Rate for 600 mg of Casirivimab and 600 mg<br/>of Imdevimab for Intravenous Infusion

Size of Prefilled 0.9% Sodium Chloride or 5% Dextrose Infusion Bag used	Maximum Infusion Rate	Minimum Infusion Time
50 mL <sup>a</sup>	180 mL/hr	20 minutes
100 mL	310 mL/hr	21 minutes
150 mL	310 mL/hr	31 minutes
250 mL	310 mL/hr	50 minutes

<sup>a</sup> The minimum infusion time for patients administered casirivimab and imdevimab together using the 50 mL prefilled 0.9% Sodium Chloride or 5% Dextrose infusion bag must be at least 20 minutes to ensure safe use.

# Table 4:Recommended Administration Rate for 300 mg or Calirivimab and 300 mg<br/>of Imdevimab for Intravenous Infusion for Repeat Dosing<sup>a</sup>

Size of Prefilled 0.9% Sodium Chloride or 5% Dextrose Infusion Bag used	Maximum Infusion Rece	Minimum Infusion Time
50 mL <sup>b</sup>	165 mL/hr	20 minutes
100 mL	310 mL/hr	20 minutes
150 mL	310 nL/hr	30 minutes
250 mL	alo aL/hr	49 minutes

<sup>a</sup> Subsequent repeat dosing every 4 weeks after in ial 60 casirivimab and 600 mg imdevimab dosing for the duration of ongoing exposure.

<sup>b</sup> The minimum infusion time for patients administend casirivimab and imdevimab together using the 50 mL prefilled 0.9% Sodium Chloride or 7% Dextrose infusion bag must be at least 20 minutes to ensure safe use.

### Preparation for Subcutar eou Injection

Remove the casirivine bound micevimab vial(s) from refrigerated storage and allow to equilibrate to room temperature for opproximately 20 minutes before preparation. **Do not expose to direct heat. Do not shake the vials.** 

Inspect casirivimab and imdevimab vial(s) visually for particulate matter and discoloration prior to administration. Should either be observed, the vial must be discarded and replaced with a new vial. The solution for each vial should be clear to slightly opalescent, colorless to pale yellow.

- 1. Casirivimab and imdevimab should be prepared using the appropriate number of syringes (see Table 5 and Table 6). Obtain 3 mL or 5 mL polypropylene Luer Lock syringes with luer connection and 21-gauge 1<sup>1</sup>/<sub>2</sub> inch transfer needles.
- 2. Withdraw the appropriate amount of solution into each syringe (see Table 5 and Table 6). Prepare all syringes at the same time.
- 3. Replace the 21-gauge transfer needle with a 25-gauge or 27-gauge needle for subcutaneous injection.

4. This product is preservative-free and therefore, the prepared syringes should be administered immediately. If immediate administration is not possible, store the prepared casirivimab and imdevimab syringes in the refrigerator between 2°C to 8°C (36°F to 46°F) for no more than 24 hours, or at room temperature up to 25°C (77°F) for no more than 8 hours. If refrigerated, allow the syringes to equilibrate to room temperature for approximately 20 minutes prior to administration.

# Table 5:Preparation of 600 mg of Casirivimab and 600 mg of Imdevimab for<br/>Subcutaneous Injections

Prepare 600 mg of Casirivimab and 600 mg of Imdevimab	Preparation of 4 Syringes
Using Casirivimab and Imdevimab Co-formulated Vial	Withdraw 2.5 mL solution per syringe into FOUR separate syringes.
Using Casirivimab and Imdevimab Individual Vials	<ul> <li>Casirivinab: Whichaw 2.5 mL solution per syring in TWO separate syringes.</li> <li>Imdevinab: Withdraw 2.5 mL solution per syringe nto TWO separate syringes.</li> </ul>
	For total of 4 syringes.

Subcuta yous Injections for Repeat Dosing<sup>a</sup>

Prepare 300 mg of Casirivimab and 300 mg of Imdevimab	Preparation of 2 Syringes
Using Casirivimab and Imdevimab Co-formulated Vial	Withdraw 2.5 mL solution per syringe into TWO separate syringes.

Using Casirivimab and Imdevimab Individual Vials	<ul> <li>Casirivimab: Withdraw 2.5 mL solution into ONE syringe.</li> <li>Imdevimab: Withdraw 2.5 mL solution into ONE syringe.</li> </ul>
	For total of 2 syringes.

<sup>a</sup> Subsequent repeat dosing every 4 weeks after initial 600 mg casirivimab and 600 mg imdevimab dosing for the duration of ongoing exposure.

#### Administration for Subcutaneous Injection

- For the administration of 600 mg of casirivimab and 600 mg of redevinab, gather 4 syringes (see Table 5) and prepare for subcutaneous injections.
- For the administration of 300 mg of casirivimab and 30 mg of indevimab, gather 2 syringes (see Table 6) and prepare for subcutaneous injections.
- Administer the subcutaneous injections consecutively to the at a different injection site, into the thigh, back of the upper arm, or abdom the except for 2 inches (5 cm) around the navel. The waistline should be avoided.
- When administering the subcutaneous injections, it is recommended that providers use different quadrants of the abdomen on upper thighs or back of the upper arms to space apart each 2.5 mL subcutaneous injection on casirivimab and imdevimab. DO NOT inject into skin that is tender, damaged, bruised, or spaced.
- Clinically monitor patients after injections and observe patients for at least 1 hour.

# **3 DOSAGE FORMS AND STRENGTHS**

REGEN-COV (casiriving and imdevimab) is available as:

- 1. A single vial which contains two antibodies co-formulated in a 1:1 ratio of casirivimab and imdevimab. Co-formulated casirivimab and imdevimab is a sterile, preservative-free, clear to slightly opalescent, colorless to pale yellow solution available as:
  - Injection: 600 mg of casirivimab and 600 mg of imdevimab per 10 mL (60 mg/60 mg per mL) in a single-dose<sup>12</sup> vial
- 2. Individual antibody solutions in separate single-dose<sup>4</sup> vials, which may be supplied in separate cartons or together in a single carton (also referred to as a co-packaged carton), or as dose pack.
  - Casirivimab is a sterile, preservative-free, clear to slightly opalescent, colorless to pale yellow solution available as:

<sup>&</sup>lt;sup>12</sup> Under the EUA, a single-dose vial may be used to prepare more than one dose.

- Injection: 300 mg/2.5 mL (120 mg/mL) or 1,332 mg/11.1 mL (120 mg/mL)
- Imdevimab is a sterile, preservative-free, clear to slightly opalescent, colorless to pale yellow solution available as:
  - Injection: 300 mg/2.5 mL (120 mg/mL) or 1,332 mg/11.1 mL (120 mg/mL)
- Each REGEN-COV dose pack contains 1,200 mg of casirivimab [REGN10933] and 1,200 mg of imdevimab [REGN10987] *[see How Supplied/Storage and Handling (19)]*. Casirivimab and imdevimab vial labels and carton labeling may instead be labeled REGN10933 and REGN10987, respectively.

## **4 CONTRAINDICATIONS**

REGEN-COV is contraindicated in individuals with previous severe hypersensitivity reactions, including anaphylaxis, to REGEN-COV [see Warnings and Previous (...1)].

# **5 WARNINGS AND PRECAUTIONS**

There are limited clinical data available for REGEN-C IV (cash vimab and imdevimab). Serious and unexpected adverse events may occur that have to been previously reported with REGEN-COV use.

### 5.1 Hypersensitivity including Anaphyler is and Infusion-Related Reactions

Serious hypersensitivity reactions, including anaphylaxis, have been reported with administration of REGEN-COV (casirivimals and imdevinab). If signs or symptoms of a clinically significant hypersensitivity reaction or anaphylaxis occur, immediately discontinue administration and initiate appropriate mediation, and/or supportive care.

Infusion-related reaction, occurring during the infusion and up to 24 hours after the infusion, have been observed with administration of REGEN-COV. These reactions may be severe or life threatening.

Signs and symptoms of infusion related reactions may include:

• fever, difficulty breathing, reduced oxygen saturation, chills, nausea, arrhythmia (e.g., atrial fibrillation, tachycardia, bradycardia), chest pain or discomfort, weakness, altered mental status, headache, bronchospasm, hypotension, hypertension, angioedema, throat irritation, rash including urticaria, pruritus, myalgia, vasovagal reactions (e.g., presyncope, syncope), dizziness, fatigue, and diaphoresis *[see Overall Safety Summary (6.1)]*.

If an infusion-related reaction occurs, consider slowing or stopping the infusion and administer appropriate medications and/or supportive care.

Hypersensitivity reactions occurring more than 24 hours after the infusion have also been reported with the use of REGEN-COV under Emergency Use Authorization.

## 5.2 Clinical Worsening After REGEN-COV Administration

Clinical worsening of COVID-19 after administration of REGEN-COV has been reported and may include signs or symptoms of fever, hypoxia or increased respiratory difficulty, arrhythmia (e.g., atrial fibrillation, tachycardia, bradycardia), fatigue, and altered mental status. Some of these events required hospitalization. It is not known if these events were related to REGEN-COV use or were due to progression of COVID-19.

# **5.3 Limitations of Benefit and Potential for Risk in Patients with Severe COVID-19**

Monoclonal antibodies, such as REGEN-COV, may be associated with worse clinical outcomes when administered to hospitalized patients with COVID-19 requiring high flow oxygen or mechanical ventilation. Therefore, REGEN-COV is not authorized for us in patients [see Limitations of Authorized Use (1.1)]:

- who are hospitalized due to COVID-19, OR
- who require oxygen therapy due to COVID-19, O
- who require an increase in baseline oxygen flow rate the to COVID-19 in those on chronic oxygen therapy due to underlying non-COVID-17 related comorbidity.

### **6 OVERALL SAFETY SUMMAR**

# 6.1 Clinical Trials Experience

Overall, approximately 16,000 subjects have been exposed to REGEN-COV (casirivimab and imdevimab) in clinical trials in nospitalized and non-hospitalized subjects. Approximately 13,500 subjects received intervends infusions and 2,500 subjects received subcutaneous injections.

The safety of REGED CCV (calirivimab and imdevimab) is based on analyses from COV-2067, a Phase 1/2/3 trial of annulatory (non-hospitalized) subjects with COVID-19; COV-2069, a Phase 3 post-exposure prophylaxis trial for prevention of COVID-19; and COV-2093, a Phase 1 trial evaluating the safety and pharmacokinetics of REGEN-COV repeat subcutaneous dosing every 4 weeks for 24 weeks.

#### <u>COV-2067</u>

This is a randomized, double-blind, placebo-controlled clinical trial in subjects with mild to moderate COVID-19 who had a sample collected for the first positive SARS-CoV-2 viral infection determination within 3 days prior to the start of the infusion. In the phase 3 portion of the trial, subjects were treated with a single intravenous infusion of 600 mg of casirivimab and 600 mg of imdevimab (n=827), or 1,200 mg of casirivimab and 1,200 mg of imdevimab (n=1,849), or 4,000 mg of casirivimab and 4,000 mg of imdevimab (n=1,843). REGEN-COV is not authorized at the 4,000 mg of casirivimab and 4,000 mg of imdevimab dose. The 1,200 mg of casirivimab and 1,200 mg of imdevimab is no longer authorized under this EUA *[see Clinical Trial Results and Supporting Data for EUA (18)]*.

In pooled phase 1/2/3 analysis, infusion-related reactions (adverse event assessed as causally related by the investigator) of grade 2 or higher severity have been observed in 10/4,206 (0.2%) of those who received REGEN-COV at the authorized dose or a higher dose [see Warnings and Precautions (5.1)].

Overall, in Phase 1/2/3, three subjects receiving the 8,000 mg dose of REGEN-COV, and one subject receiving the 1,200 mg of casirivimab and 1,200 mg of imdevimab infusion-related reactions (urticaria, pruritus, flushing, pyrexia, shortness of breath, chest tightness, nausea, vomiting, rash) which resulted in permanent discontinuation of the infusion. All events resolved [*see Warnings and Precautions* (5.1)].

Anaphylactic reactions have been reported in the clinical program in subjects receiving REGEN-COV. The events began within 1 hour of completion of the infusion, and in at least one case required treatment including epinephrine. The events resolved.

#### <u>COV-2069</u>

This is a randomized, double-blind, placebo-controlled clinical total assessing the efficacy and safety of REGEN-COV (casirivimab and imdevimab) for post exposure prophylaxis of COVID-19 in household contacts of individuals infected with SARS-C V... Subjects who were SARS-CoV-2 negative at baseline were enrolled in Cohor A indirective a single dose of 600 mg of casirivimab and 600 mg of imdevimab subcutaneously (n=1,311) or placebo (n=1,306).

Adverse events were reported in 265 subjects (20%) in the REGEN-COV group and 379 subjects (29%) in the placebo group. Injection sit reactions (all grade 1 and 2) occurred in 55 subjects (4%) in the REGEN-COV group and 19 s bjects (2%) in the placebo group. The most common signs and symptoms of injection site reactions which occurred in at least 1% of subjects in the REGEN-COV group were erroleme and provides. Hypersensitivity reactions occurred in 2 subjects (0.2%) in the REGEN-COV group and all hypersensitivity reactions were grade 1 in severity. There were no enset of an analysis.

Subjects who were  $SAP_{1}^{2}$ -Cov-2 positive at baseline were enrolled in Cohort B and received a single dose of 600 mg of asirivimab and 600 mg of imdevimab subcutaneously (n=155) or placebo (n=156).

Adverse events were reported in 52 subjects (34%) in the REGEN-COV group and 75 subjects (48%) in the placebo group. Injection site reactions, all of which were grade 1 or 2, occurred in 6 subjects (4%) in the REGEN-COV group and 1 subject (1%) in the placebo group. The most common signs and symptoms of injection site reactions which occurred in at least 1% of subjects in the REGN-COV group were ecchymosis and erythema. There were no cases of hypersensitivity reaction or anaphylaxis.

#### COV-2093

This is a randomized double-blind, placebo-controlled Phase 1 trial evaluating the safety, pharmacokinetic and immunogenicity of repeated doses of 600 mg of casirivimab and 600 mg of imdevimab administered subcutaneously in healthy adult subjects. In COV-2093, subjects were

randomized 3:1 to REGEN-COV (n=729) or placebo (n=240) administered every 4 weeks for 24 weeks. Adverse events were reported in 380 subjects (52%) in the REGEN-COV group and 111 subjects (46%) in the placebo group. Injection site reactions occurred in 12% and 4% of subjects following single dose administration in the REGEN-COV and placebo groups, respectively; the remaining safety findings following subcutaneous administration in the REGEN-COV group were similar to the safety findings observed with intravenous administration of REGEN-COV in COV-2067.

With repeat dosing, injection site reactions occurred in 252 subjects (35%) in the REGEN-COV group and 38 subjects (16%) in the placebo group; all injection site reactions were grade 1 or 2 in severity. Hypersensitivity reactions occurred in 8 subjects (1%) in the REGEN-COV group; and all hypersensitivity reactions were grade 1 or 2 in severity. There were no cases of anaphylaxis.

The authorized dosage for repeat dosing for post-exposure prophylaxis of COVID-19 for certain individuals who remain at high risk of exposure for longer than 4 yeeks the initial dose of 600 mg casirivimab and 600 mg imdevimab followed by 300 mg of expirition and 300 mg of imdevimab administered every 4 weeks [see Dosage and Administration (2.2)].

# 7 PATIENT MONITORING RECOMMENDATION

Clinically monitor patients during dose administration and observe patients for at least 1 hour after intravenous infusion or subcutaneous during a complete [see Warnings and Precautions (5.1) and Clinical Trials Experience (6.1)].

### 8 ADVERSE REACTIONS AND MEDICATION ERRORS REPORTING REQUIREMENTS AND INSTRUCTIONS

Clinical trials evaluating the samety of EGEN-COV (casirivimab and imdevimab) are ongoing [see Overall Safety Summary (6)]

Completion of an FDA LedWatch Form to report all medication errors and serious adverse events<sup>\*</sup> occurring during K2GEN-COV use and considered to be potentially related to REGEN-COV is mandatory and must be done by the prescribing healthcare provider and/or the provider's designee. These adverse events must be reported within 7 calendar days from the onset of the event:

\*Serious Adverse Events are defined as:

- death;
- a life-threatening adverse event;
- inpatient hospitalization or prolongation of existing hospitalization;
- a persistent or significant incapacity or substantial disruption of the ability to conduct normal life functions;
- a congenital anomaly/birth defect;

• a medical or surgical intervention to prevent death, a life-threatening event, hospitalization, disability, or congenital anomaly.

If a serious and unexpected adverse event occurs and appears to be associated with the use of REGEN-COV, the prescribing health care provider and/or the provider's designee must complete and submit a MedWatch form to FDA using one of the following methods:

- Complete and submit the report online: <u>www.fda.gov/medwatch/report.htm</u>, or
- Complete and submit a postage-paid FDA Form 3500 (<u>https://www.fda.gov/media/76299/download</u>) and return by:
  - Mail to MedWatch, 5600 Fishers Lane, Rockville, MD 20852-9787, or
  - Fax (1-800-FDA-0178), or
- Call 1-800-FDA-1088 to request a reporting form

IMPORTANT: When reporting adverse events or medication errors to MedWatch, please complete the entire form with detailed information. It is important but the information reported to FDA be as detailed and complete as possible. Information nat must be included:

- Patient demographics (e.g., patient initials, date of pirth
- Pertinent medical history
- Pertinent details regarding admission and course of illne
- Concomitant medications
- Timing of adverse event(s) in relationantper advinistration of REGEN-COV
- Pertinent laboratory and virology in ormation
- Outcome of the event and any additional foll w-up information if it is available at the time of the MedWatch report. Sub equent reporting of follow-up information should be completed if additional detail becc me available.

The following steps are high tghtra to provide the necessary information for safety tracking:

- 1. In section A, box provide the patient's initials in the Patient Identifier
- 2. In section A, 1 ox 2, provide the patient's date of birth or age
- 3. In section B, bx f, description of the event:
  - a. Write "K GEN-COV use for COVID-19 under Emergency Use Authorization (EUA)" as the first line
  - b. Provide a detailed report of medication error and/or adverse event. It is important to provide detailed information regarding the patient and adverse event/medication error for ongoing safety evaluation of this unapproved drug. Please see information to include listed above.
- 4. In section G, box 1, name and address:
  - a. Provide the name and contact information of the prescribing health care provider or institutional designee who is responsible for the report
  - b. Provide the address of the treating institution (NOT the health care provider's office address).

## 9 OTHER REPORTING REQUIREMENTS

Healthcare facilities and providers must report therapeutics information and utilization data through HHS Protect, Teletracking or National Healthcare Safety Network (NHSN) as directed by the U.S. Department of Health and Human Services.

In addition, please provide a copy of all FDA MedWatch forms to: Regeneron Pharmaceuticals, Inc Fax: 1-888-876-2736 E-mail: <u>medical.information@regeneron.com</u> Or call Regeneron Pharmaceuticals at 1-844-734-6643 to report adverse events.

#### **10 DRUG INTERACTIONS**

REGEN-COV consists of 2 monoclonal antibodies (mAbs), casis vimab and imdevimab, which are not renally excreted or metabolized by cytochrome P450 chzyntes; therefore, interactions with concomitant medications that are renally excreted or that are substrates, inducers, or inhibitors of cytochrome P450 enzymes are unlikely.

# 11 USE IN SPECIFIC POPULATIONS

#### **11.1 Pregnancy**

Risk Summary

There are insufficient data to evaluate a kut-associated risk of major birth defects, miscarriage, or adverse maternal or fetal catcoros. REGEN-COV (casirivimab and imdevimab) should only be used during pregnancy if the obtential benefit outweighs the potential risk for the mother and the fetus.

Nonclinical reproduction toxicity studies have not been conducted with casirivimab and imdevimab. In a tissue cross-reactivity study with casirivimab and imdevimab using human fetal tissues, no binding of clinical concern was detected. Human immunoglobulin G1 (IgG1) antibodies are known to cross the placental barrier; therefore, casirivimab and imdevimab have the potential to be transferred from the mother to the developing fetus. It is unknown whether the potential transfer of casirivimab and imdevimab provides any treatment benefit or risk to the developing fetus. There are maternal and fetal risks associated with untreated COVID-19 in pregnancy *(see Clinical Considerations)*.

The estimated background risk of major birth defects and miscarriage for the indicated population is unknown. All pregnancies have a background risk of birth defect, loss, or other adverse outcomes. In the U.S. general population, the estimated background risk of major birth defects and miscarriage in clinically recognized pregnancies is 2 to 4% and 15 to 20%, respectively.

**Clinical Considerations** 

#### Disease-Associated Maternal and/or Embryo-Fetal Risk

COVID-19 in pregnancy is associated with adverse maternal and fetal outcomes, including preeclampsia, eclampsia, preterm birth, premature rupture of membranes, venous thromboembolic disease, and fetal death.

#### 11.2 Lactation

#### **Risk Summary**

There are no available data on the presence of casirivimab and/or imdevimab in human milk or animal milk, the effects on the breastfed infant, or the effects of the drug on milk production. Maternal IgG is known to be present in human milk. The developmental and health benefits of breastfeeding should be considered along with the mother's clinical need for REGEN-COV (casirivimab and imdevimab) and any potential adverse effects on the breastfed child from REGEN-COV or from the underlying maternal condition. Breastfe ding individuals with COVID-19 should follow practices according to clinical guidelings to avoid exposing the infant to COVID-19.

#### **11.3 Pediatric Use**

REGEN-COV is not authorized for use in pediatric particle and the under 12 years of age or weighing less than 40 kg. The safety and effectiveness of main and indevimab are being assessed in pediatric and adolescent patients in an ongoing clinical that. The recommended dosing regimen is expected to result in comparable serum eposures of casirivimab and indevimab in patients 12 years of age and older and weighing at least 40 kg or observed in adults, since adults with similar body weight have been included in Trials COV-2067, COV-2069, and COV-2093.

#### 11.4 Geriatric Use

Of the 4,567 subjects wan AAR Col -2 infection randomized in Trial COV-2067, 14% were 65 years or older, and 46 were 75 years of age or older. Of the 3,029 subjects randomized in Trial COV-2069, 9% were 15 years of older and 2% were 75 years of age or older. Of the 974 subjects randomized in Trial COV-2093, 13% were 65 years or older and 2% were 75 years of age or older. The difference in pharmacokinetics (PK) of casirivimab and imdevimab in geriatric patients compared to younger patients is unknown [see Clinical Trial Results and Supporting Data for EUA (18.1)].

#### **11.5 Renal Impairment**

Casirivimab and imdevimab are not eliminated intact in the urine, thus renal impairment is not expected to affect the exposure of casirivimab and imdevimab.

#### **11.6 Hepatic Impairment**

The effect of hepatic impairment on PK of casirivimab and imdevimab is unknown.

### **11.7 Other Specific Populations**

The effect of other covariates (e.g., sex, race, body weight, disease severity) on PK of casirivimab and imdevimab is unknown.

## **12 OVERDOSAGE**

Doses up to 8,000 mg (4,000 mg each of casirivimab and imdevimab, greater than 3 times the recommended dose) have been administered in clinical trials without dose-limiting toxicity. Treatment of overdose should consist of general supportive measures including monitoring of vital signs and observation of the clinical status of the patient. There is no specific antidote for overdose with REGEN-COV (casirivimab and imdevimab).

### **13 PRODUCT DESCRIPTION**

Casirivimab, a human immunoglobulin G-1 (IgG1) monoclobal antrody (mAb), is a covalent heterotetramer consisting of 2 heavy chains and 2 light chains produced by recombinant DNA technology in Chinese hamster ovary (CHO) cell suspension culture and has an approximate molecular weight of 145.23 kDa.

Casirivimab injection is a sterile, preservative for cour to slightly opalescent and colorless to pale yellow solution in a vial for subcutaneous use o intravenous infusion after dilution available as a 300 mg/2.5 mL (120 mg/mL) or 1,332 ng/11.1 mL (120 mg/mL) solution and must be administered with imdevimab. The valuation person are not made with natural rubber latex.

- Casirivimab: Each 2.5 p.L of solution contains 300 mg of casirivimab, L-histidine (1.9 mg), L-histidine nonohydrochloride monohydrate (2.7 mg), polysorbate 80 (2.5 mg), sucrose (200 mg), and Water for Injection, USP. The pH is 6.0.
- Casirivimable fach, 1-1 mL of solution contains 1,332 mg of casirivimab, L-histidine (8.3 mg), L-histidine monohydrochloride monohydrate (12.1 mg), polysorbate 80 (11.1 mg), sucrose (888 mg), and Water for Injection, USP. The pH is 6.0.

Imdevimab, a human IgG1 mAb, is a covalent heterotetramer consisting of 2 heavy chains and 2 light chains produced by recombinant DNA technology in Chinese hamster ovary (CHO) cell suspension culture and has an approximate molecular weight of 144.14 kDa.

Imdevimab injection is a sterile, preservative-free, clear to slightly opalescent and colorless to pale yellow solution in a vial for subcutaneous use or intravenous infusion after dilution available as a 300 mg/2.5 mL (120 mg/mL) or 1,332 mg/11.1 mL (120 mg/mL) solution and must be administered with casirivimab. The vial stoppers are not made with natural rubber latex.

• Imdevimab: Each 2.5 mL of solution contains 300 mg of imdevimab, L-histidine (1.9 mg), L-histidine monohydrochloride monohydrate (2.7 mg), polysorbate 80 (2.5 mg), sucrose (200 mg), and Water for Injection, USP. The pH is 6.0.

• Imdevimab: Each 11.1 mL of solution contains 1,332 mg of imdevimab, L-histidine (8.3 mg), L-histidine monohydrochloride monohydrate (12.1 mg), polysorbate 80 (11.1 mg), sucrose (888 mg), and Water for Injection, USP. The pH is 6.0.

**REGEN-COV (casirivimab and imdevimab solution) injection** is a sterile, preservative-free, clear to slightly opalescent, and colorless to pale yellow 10 mL solution in a vial for intravenous infusion after dilution. The vial stoppers are not made with natural rubber latex.

• Each 10 mL of solution contains 600 mg of casirivimab, 600 mg of imdevimab, L-histidine (7.4 mg), L-histidine monohydrochloride monohydrate (10.9 mg), polysorbate 80 (10.0 mg), sucrose (800 mg), and Water for Injection, USP. The pH is 6.0.

# **14 CLINICAL PHARMACOLOGY**

#### 14.1 Mechanism of Action

Casirivimab (IgG1 $\kappa$ ) and imdevimab (IgG1 $\lambda$ ) are two recombinant human mAbs which are unmodified in the Fc regions. Casirivimab and imdevinab bod to con-overlapping epitopes of the spike protein receptor binding domain (RBD) of S2 RS-Co  $\kappa_2$  with dissociation constants  $K_D = 45.8$  pM and 46.7 pM, respectively. Casirivimab indevinab and casirivimab and imdevimab together blocked RBD binding to the terms. ACE2 receptor with IC<sub>50</sub> values of 56.4 pM, 165 pM and 81.8 pM, respectively and prevents viral attachment to host cells [*see Microbiology/Resistance Information (K*)].

#### 14.2 Pharmacodynamics

Trial COV-2067 evaluated LeGEP-COV (casirivimab and imdevimab) with doses of up to 6.66 times the recommended dose (100 mg of casirivimab and 600 mg of imdevimab; 1,200 mg of casirivimab and 1,200 mg of imdevimab; 4,000 mg of casirivimab and 4,000 mg of imdevimab) in ambulatory patient with COVID-19. A flat dose-response relationship for efficacy was identified for REGEN-COV at all doses, based on viral load and clinical outcomes. Similar reductions in viral load (log10 copies/mL) were observed in subjects for the (600 mg of casirivimab and 600 mg of imdevimab) intravenous and (600 mg of casirivimab and 600 mg of imdevimab) subcutaneous doses; however, only limited clinical outcome data are available for the subcutaneous route of administration for the treatment of symptomatic patients.

#### **14.3 Pharmacokinetics**

Both casirivimab and imdevimab exhibited linear and dose-proportional pharmacokinetics (PK) between (600 mg of casirivimab and 600 mg of imdevimab) to (4,000 mg of casirivimab and 4,000 mg of imdevimab) doses of REGEN-COV (casirivimab and imdevimab) following intravenous administration of single dose. A summary of PK parameters after a single (600 mg of casirivimab and 600 mg of imdevimab) intravenous dose, for each antibody is provided in Table 7.

# Table 7:Summary of PK Parameters for Casirivimab and Imdevimab After a Single<br/>600 mg of Casirivimab and 600 mg of Imdevimab Intravenous Dose of<br/>REGEN-COV in Study COV-2067

PK Parameter <sup>1</sup>	Casirivimab	Imdevimab
$C_{eoi} (mg/L)^2$	192 (80.9)	198 (84.8)
$C_{28} (mg/L)^3$	46.2 (22.3)	38.5 (19.7)

<sup>1</sup> Mean (SD)

<sup>2</sup> concentration at end of 1-hour infusion

<sup>3</sup> observed concentration 28 days after dosing, i.e., on day 29, as defined in the protocol

A summary of PK parameters after a single 600 mg of casirivimab at 600 mg of imdevimab subcutaneous dose is shown in Table 8.

# Table 8:Summary of PK Parameters for Casirivinab and Invevimab After a Single<br/>600 mg of Casirivimab and 600 mg of Imericanab Subcutaneous Dose of<br/>REGEN-COV

PK Parameter <sup>1,5</sup>	Casirivimab	Imdevimab
C <sub>max</sub> (mg/L)	55.6 (12.2	52.7 (22.5)
$t_{max} (day)^2$	8.00 (1.00, 1.7.0)	7.00 (4.00, 15.0)
AUC <sub>0-28</sub> (mg•day/L)	1060 (363)	950 (362)
$\begin{array}{c} AUC_{inf} \\ (mg \bullet day/L)^3 \end{array}$	2580 (1349)	1990 (1141)
C <sub>28</sub> (mg/L) <sup>4</sup>	30.7 (11.9)	24.8 (9.58)
Half-life (day)	31.8 (8.35)	26.9 (6.80)

<sup>1</sup> Mean (SD)

<sup>2</sup> Median (range)

<sup>3</sup> Value reported for subjects with %AUC<sub>inf</sub> extrapolated <20%

<sup>4</sup> Observed concentration 28 days after dosing, i.e., on day 29

 $^{5}$  Mean (SD) concentration at 24 hours (C<sub>24</sub>) of casirivimab and imdevimab in serum with 1200 SC dosing, 22.5 (11.0) mg/L and 25.0 (16.4) mg/L, respectively

For the repeat dose prophylaxis intravenous and subcutaneous regimens, population pharmacokinetic simulations predicted that trough concentrations in serum at steady-state after an initial 600 mg casirivimab and 600 mg imdevimab intravenous or subcutaneous dose followed by monthly (every 4 weeks) 300 mg casirivimab and 300 mg imdevimab intravenous or

subcutaneous doses are similar to slightly higher than observed mean day 29 concentrations in serum for a single 600 mg casirivimab and 600 mg imdevimab subcutaneous dose.

#### Specific Populations

The effect of different covariates (e.g., age, sex, race, body weight, disease severity, hepatic impairment) on the PK of casirivimab and imdevimab is unknown. Renal impairment is not expected to impact the PK of casirivimab and imdevimab, since mAbs with molecular weight >69 kDa are known not to undergo renal elimination. Similarly, dialysis is not expected to impact the PK of casirivimab and imdevimab.

#### Drug-Drug Interactions

Casirivimab and imdevimab are mAbs which are not renally excreted or metabolized by cytochrome P450 enzymes; therefore, interactions with concomitate metications that are renally excreted or that are substrates, inducers, or inhibitors of cytochrome P450 enzymes are unlikely *[see Drug Interactions (10)]*.

# 15 MICROBIOLOGY/RESISTANCE INFORMAT

#### Antiviral Activity

In a SARS-CoV-2 virus neutralization assal in VeroE6 cells, casirivimab, imdevimab, and casirivimab and imdevimab together neutralized SALS-CoV-2 (USA-WA1/2020 isolate) with  $EC_{50}$  values of 37.4 pM (0.006 µg/mL), 40.1 pW (0.006 µg/mL), and 31.0 pM (0.005 µg/mL), respectively.

Antibody-dependent cell-mediate/cytotoxicity (ADCC) and antibody-dependent cellular phagocytosis (ADCP) was assessed using Jurkat target cells expressing SARS-CoV-2 spike protein. Casirivimab under mabiled casirivimab and imdevimab together mediated ADCC with human natural killer (We encour cells. Casirivimab, imdevimab and casirivimab and imdevimab together mediated ADCP with human macrophages. Casirivimab, imdevimab and casirivimab and imdevimae together did not mediate complement-dependent cytotoxicity in cell-based assays.

#### Antibody Dependent Enhancement (ADE) of Infection

The potential of casirivimab and of imdevimab to mediate viral entry was assessed in immune cell lines co-incubated with recombinant vesicular stomatitis virus (VSV) virus-like particles (VLP) pseudotyped with SARS-CoV-2 spike protein at concentrations of mAb(s) down to approximately 10-fold below the respective neutralization  $EC_{50}$  values. Casirivimab and imdevimab together and imdevimab alone, but not casirivimab alone, mediated entry of pseudotyped VLP into  $Fc\gamma R2^+$  Raji and  $Fc\gamma R1^+/Fc\gamma R2^+$  THP1 cells (maximum infection in total cells of 1.34% and 0.24%, respectively, for imdevimab; 0.69% and 0.06%, respectively for casirivimab and imdevimab together), but not any other cell lines tested (IM9, K562, Ramos and U937 cells).

#### Antiviral Resistance

There is a potential risk of treatment failure due to the development of viral variants that are resistant to casirivimab and imdevimab administered together. Prescribing healthcare providers should consider the prevalence of SARS-CoV-2 variants in their area, where data are available, when considering treatment options.

Escape variants were identified following two passages in cell culture of recombinant VSV encoding SARS-CoV-2 spike protein in the presence of casirivimab or imdevimab individually, but not following two passages in the presence of casirivimab and imdevimab together. Variants which showed reduced susceptibility to casirivimab alone included those with spike protein amino acid substitutions K417E (182-fold), K417N (7-fold), K417R (61-fold), Y453F (>438-fold), L455F (80-fold), E484K (25-fold), F486V (>438-fold) and Q493K (>438-fold). Variants which showed reduced susceptibility to imdevimab alone included tables utions K444N (>755-fold), K444Q (>548-fold), K444T (>1,033-fold), and V445A (>5 8-fold). Casirivimab and imdevimab together showed reduced susceptibility to variant with 4444T (6-fold) and V445A (5-fold) substitutions.

In neutralization assays using VSV VLP pseudotyped with sp otein variants identified in ibility to casirivimab alone included circulating SARS-CoV-2, variants with reduced st cep those with E406D (51-fold), G476S (5-fold), E484Q 9-fold), G485D (5-fold), F486L (61-fold), F486S (>715-fold), O493E (446-fold), O49 R (77-11d), and S494P (5-fold) substitutions, and variants with reduced susceptibility to imdeximab alone included those with P337L (5-fold), N439K (463-fold), N439V (4-fold), N44 K (18-fold), K444L (153-fold), K444M (1,577-fold), G446V (135-fold), N450D (9-fold), Q498J (17-fold), P499S (206-fold) substitutions. The 1d) In casirivimab and imdevimab together. Substitutions G476D substitution had an import (4-1 reduced susceptibility to casirivimab and imdevimab together tested concurrently which ha included N440K+E484K (21 fold), found in the B.1.619/B.1.625 lineages, and N439K+E484K age: variants harboring these concurrent substitutions have been (23-fold), found in the lin detected rarely in the

Casirivimab and imdevineb individually and together retained neutralization activity against pseudotyped VLP expressing all spike protein substitutions found in the B.1.1.7 lineage (Alpha; UK origin) and against pseudotyped VLP expressing only N501Y found in B.1.1.7 and other circulating lineages (Table 9). Casirivimab and imdevimab together retained neutralization activity against pseudotyped VLP expressing all spike protein substitutions, or individual substitutions K417N, E484K or N501Y, found in the B.1.351 lineage (Beta; South Africa origin), and all spike protein substitutions or key substitutions K417T, E484K, or N501Y, found in the P.1 lineage (Gamma; Brazil origin), although casirivimab alone, but not imdevimab, had reduced activity against pseudotyped VLP expressing K417N (7-fold) or E484K (25-fold). The E484K substitution is also found in the B.1.526 lineage (Iota; USA [New York] origin). Casirivimab and imdevimab, individually and together, retained neutralization activity against the L452R substitution found in the B.1.427/B.1.429 lineages (Epsilon; USA [California] origin).

Casirivimab and imdevimab, individually and together, retained neutralization activity against pseudotyped VLP expressing L452R+T478K substitutions found in the B.1.617.2 and AY.3 lineages (Delta; India origin). Casirivimab and imdevimab together retained neutralization activity against pseudotyped VLP expressing L452R+E484Q substitutions, found in the B.1.617.1/B.1.617.3 lineages (Kappa/no designation; India origin), although casirivimab alone, but not imdevimab, had reduced activity against pseudotyped VLP expressing L452R+E484Q (7-fold). Casirivimab and imdevimab together retained activity against pseudotyped VLP expressing R346K+E484K+N501Y found in the B.1.621/B.1.621.1 (Mu; Colombia origin) lineage although casirivimab alone, but not imdevimab, had reduced activity against pseudotyped vLP expressing R346K+E484K+N501Y (23-fold).

Casirivimab and imdevimab, individually (>1732-fold and >754-fold, respectively) and together (>1013-fold), demonstrated reduced neutralization activity against VLP pseudotyped with the full spike protein sequence of the B.1.1.529/BA.1 (Omicron; South Africa origin) lineage.

Lineage with Spike Protein Substitution	Country First Identified	WHO Nomenclature	Key Substitutions	Fold Reduction in Susceptibility
B.1.1.7	UK	Alpha	N501Y <sup>a</sup>	no change <sup>d</sup>
B.1.351	South Africa	Beta	¥417N+E484K+N501Y <sup>b</sup>	no change <sup>d</sup>
P.1	Brazil	Ga, uma	K417T+E484K+N501Y <sup>c</sup>	no change <sup>d</sup>
B.1.617.2/AY.3	India 🛌	Delta	L452R+T478K	no change <sup>d</sup>
B.1.427/B.1.429	US/ (California)	Losilon	L452R	no change <sup>d</sup>
B.1.526 <sup>e</sup>	USA New York	Iota	E484K	no change <sup>d</sup>
B.1.617.1/B.1.617.	India	Kappa/no designation	L452R+E484Q	no change <sup>d</sup>
B.1.621/B.1.621.1	Solombia	Mu	R346K+E484K+N501Y	no change <sup>d</sup>
B.1.1.529/BA.1	South	Omicron	G339D+S371L+S373P+	>1013-fold <sup>g</sup>
	Africa		S375F+K417N+N440K,	
			G446S+S477N+T478K+	
			E484A+Q493R+G496S+	
			Q498R+N501Y+Y505H <sup>f</sup>	

Table 9:Pseudotyped Virus-Like Particle Neutralization Data for SARS-CoV-2<br/>Variant Substitutions with Casirivimab and Imdex new Together

<sup>a</sup> Pseudotyped VLP expressing the entire variant spike protein was tested. The following changes from wild-type spike protein are found in the variant: del69-70, del145, N501Y, A570D, D614G, P681H, T716I, S982A, D1118H.

<sup>b</sup> Pseudotyped VLP expressing the entire variant spike protein was tested. The following changes from wild-type spike protein are found in the variant: D80Y, D215Y, del241-243, K417N, E484K, N501Y, D614G, A701V.

<sup>c</sup> Pseudotyped VLP expressing the entire variant spike protein was tested. The following changes from wild-type spike protein are found in the variant: L18F, T20N, P26S, D138Y, R190S, K417T, E484K, N501Y, D614G, H655Y, T1027I, V1176F.

are found in the variant: L18F, 120N, P26S, D138Y, <sup>d</sup> No change: <2-fold reduction in susceptibility.

<sup>e</sup> Not all isolates of the New York lineage harbor the E484K substitution (as of February 2021).

<sup>f</sup> Pseudotyped VLP expressing the entire variant spike protein was tested. The following changes from wild-type spike protein are found in the variant: A67V, del69-70, T95I, G142D/del143-145, del211/L212I, ins214EPE, G339D, S371L, S373P,

S375F, K417N, N440K, G446S, S477N, T478K, E484A, Q493R, G496S, Q498R, N501Y, Y505H, T547K, D614G, H655Y, N679K, P681H, N764K, D796Y, N856K, Q954H, N969K, L981F

<sup>g</sup> Casirivimab and imdevimab together are unlikely to be active against variants from this lineage

Abbreviations: del, deletion; ins, insertion

Due to the large reduction of pseudotyped VLP neutralization activity against spike protein from the B.1.1.529/BA.1 (Omicron;South Africa origin) variant, it is unlikely that casirivimab and imdevimab together will be active against this variant.

Casirivimab and imdevimab together retained activity against authentic SARS-CoV-2 variants of B.1.1.7 (Alpha), B.1.351 (Beta), P.1 (Gamma), B.1.617.1 (Kappa) lineages (Table 10), although casirivimab alone, but not imdevimab, had reduced activity against B.1.351 (5-fold), P.1 (>371-fold) and B.1.617.1 (6-fold) variants.

It is not known how pseudotyped VLP or authentic SARS-CoV-2 data prrelate with clinical outcomes.

# Table 10:Authentic SARS-CoV-2 Neutralization Lata for Casterinab and Imdevimab<br/>Together

SARS-CoV- 2 Lineage	Country First Identified	WHO Nomenclature	ev Substitutions <sup>a</sup>	Fold Reduction in Susceptibility
B.1.1.7	UK	Alph	N501Y	no change <sup>b</sup>
B.1.351	South Africa	Eeta	J417N+E484K+N501Y	no change <sup>b</sup>
P.1	Brazil	Gan na	K417T+E484K+N501Y	no change <sup>b</sup>
B.1.617.2	India	Delt	L452R+T478K	no change <sup>b</sup>
B.1.617.1	India	Карра	L452R+E484Q	no change <sup>b</sup>

<sup>a</sup> Key substitutions occurring in receiver bin ang domain of spike protein which are associated with each lineage

<sup>b</sup> No change: ≤2-fold reduction in susceptibility

In clinical trial COV-2007, interim data indicated only one variant (G446V) occurring at an allele fraction  $\geq$ 15%, which was detected in 3/66 subjects who had nucleotide sequencing data, each at a single time point (two at baseline in subjects from placebo and 2,400 mg casirivimab and imdevimab groups, and one at Day 25 in a subject from the 8,000 mg casirivimab and imdevimab group). The G446V variant had reduced susceptibility to imdevimab of 135-fold compared to wild-type in a pseudotyped VSV VLP neutralization assay but retained susceptibility to casirivimab alone and casirivimab and imdevimab together.

It is possible that resistance-associated variants to casirivimab and imdevimab together could have cross-resistance to other mAbs targeting the receptor binding domain of SARS-CoV-2. The clinical impact is not known.

#### Immune Response Attenuation

There is a theoretical risk that antibody administration may attenuate the endogenous immune response to SARS-CoV-2 and make patients more susceptible to re-infection.

# **16 NONCLINICAL TOXICOLOGY**

Carcinogenicity, genotoxicity, and reproductive toxicology studies have not been conducted with casirivimab and imdevimab.

In a toxicology study in cynomolgus monkeys, casirivimab and imdevimab had no adverse effects when administered intravenously or subcutaneously. Non-adverse liver findings (minor transient increases in AST and ALT) were observed.

In tissue cross-reactivity studies with casirivimab and imdevimab using human adult and fetal tissues, no binding of clinical concern was detected.

# 17 ANIMAL PHARMACOLOGIC AND EFFICACY DATA

Casirivimab and imdevimab administered together has been sess *a* in rhesus macaque and Syrian golden hamster treatment models of SARS Cov-2 infection. Therapeutic administration of casirivimab and imdevimab together at 25 mg/kg r 150 mg/kg into rhesus macaques (n=4 for each dosing group) 1-day post infection result ed n. pp. pximately 1-2  $\log_{10}$  reductions in genomic and sub-genomic viral RNA in na ppharyn, cal swabs and oral swabs at Day 4 post-challenge in most animals, and reduced ung parhology relative to placebo-treated animals. Therapeutic administration of casirivimal and huncvimab together at 5 mg/kg and 50 mg/kg doses to hamsters 1-day post infection resulted in reduced weight loss relative to placebo treated animals. In the prophylactic second in rhead macaques, administration of 50 mg/kg casirivimab and imdevimab together price to challenge with SARS-CoV-2 demonstrated reduction in viral RNA via nasopharyngeal\_orat\_vabs and bronchioalveolar lavage fluid, as well as a reduction in lung inflammation. In the pophy and setting in hamsters, administration of 0.5 mg/kg, 5 mg/kg, evimab together prior to challenge with SARS-CoV-2 protected or 50 mg/kg casirivingb against weight loss, and educed percentage of lung area showing pneumonia pathology and severity of lung inflammation, indicative of reduced morbidity in this model. The applicability of these findings to a clinical setting is not known.

# **18 CLINICAL TRIAL RESULTS AND SUPPORTING DATA FOR EUA**

# **18.1 Treatment of Mild to Moderate COVID-19 (COV-2067)**

The data supporting this EUA are based on the analysis of Phase 1/2/3 from trial, COV-2067 (NCT04425629). This is a randomized, double-blinded, placebo-controlled clinical trial evaluating REGEN-COV (casirivimab and imdevimab) for the treatment of subjects with mild to moderate COVID-19 (subjects with COVID-19 symptoms who are not hospitalized). Cohort 1 enrolled adult subjects who were not hospitalized and had 1 or more COVID-19 symptoms that were at least mild in severity. Treatment was initiated within 3 days of obtaining a positive

SARS-CoV-2 viral infection determination. Subjects in the Phase 3 primary efficacy analysis met the criteria for high risk for progression to severe COVID-19, as shown in Section 2.

In the Phase 3 trial, 4,567 subjects with at least one risk factor for severe COVID-19 were randomized to a single intravenous infusion of 600 mg of casirivimab and 600 mg of imdevimab (n=838), 1,200 mg of casirivimab and 1,200 mg of imdevimab (n=1,529), 4,000 mg of casirivimab and 4,000 mg of imdevimab (n=700), or placebo (n=1,500) groups. The two REGEN-COV doses at the start of Phase 3 were 4,000 mg and 1,200 mg of each component; however, based on Phase 1/2 efficacy analyses showing that the 4,000 mg and 1,200 mg doses of each component were similar, the Phase 3 portion of the protocol was amended to compare 1,200 mg dose of each component vs. placebo and 600 mg dose of each component vs. placebo and 600 mg dose of each component vs. placebo. Cov dose and subjects who were concurrently randomized to placebo.

At baseline, in all randomized subjects with at least one risk factor one nedian age was 50 years (with 13% of subjects ages 65 years or older), 52% of the subject were female, 84% were White, 36% were Hispanic or Latino, and 5% were Black or african American. In subjects with available baseline symptom data, 15% had mild symptoms, 42% had haderate, 42% had severe symptoms, and 2% reported no symptoms at baseline; the neglian duration of symptoms was 3 days; mean viral load was 6.2 log<sub>10</sub> copies/mL at baseline. The baseline demographics and disease characteristics were well balanced across the california and imdevimab and placebo treatment groups.

The primary endpoint was the proportion of subjects with  $\geq 1$  COVID-19-related hospitalization or all-cause death through Day 29, in subject with positive SARS-CoV-2 RT-qPCR result from nasopharyngeal (NP) swab at randomization, and with at least one risk factor for severe COVID-19, i.e., the modified full analy sis let (mFAS). In the mFAS, events (COVID-19-related ath through Day 29) occurred in 7 (1.0%) subjects treated with 600 hospitalization or all-cause d mg of casirivimab and 600 nm of mdeximab compared to 24 (3%) subjects concurrently atip a 70% reduction in COVID-19-related hospitalization or randomized to placebo on all-cause death compared to places (p=0.0024). Events occurred in 18 (1.3%) subjects treated with 1,200 mg of cash v nab and 1,200 mg of imdevimab compared to 62 (5%) subjects concurrently randomized to placebo, demonstrating a 71% reduction compared to placebo (REGEN-COV 1% vs placebo 5%, p<0.0001). In the 1,200 mg analysis, there was 1 death each in the REGEN-COV and placebo arm (p=1.0); and in 2,400 mg analysis, there were 1 and 3 deaths, respectively, in the REGEN-COV and placebo arms (p=0.3721). Overall, similar effects were observed for 600 mg of casirivimab and 600 mg of imdevimab and 1,200 mg of casirivimab and 1,200 mg of imdevimab doses, indicating the absence of a dose effect; therefore the 600 mg of casirivimab and 600 mg of imdevimab dose is authorized and the 1,200 mg of casirivimab and 1.200 mg of imdevimab dose is no longer authorized under this EUA (See Table 11). Results were consistent across subgroups of patients defined by nasopharyngeal viral load  $>10^6$  copies/mL at baseline or serologic status.

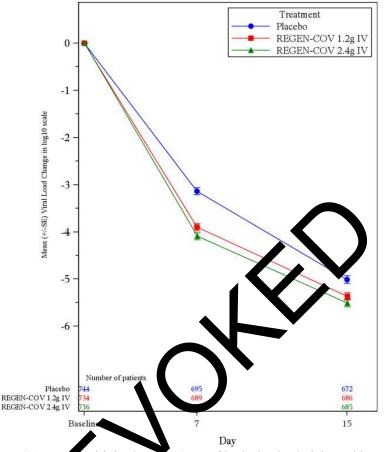
	600 mg of casirivimab and 600 mg of imdevimab (intravenous)	Placebo	1,200 mg of casirivimab and 1,200 mg of imdevimab (intravenous)	Placebo
	n=736	n=748	n=1,355	n=1,341
# of subjects with at least 1 event (COVID- 19-related hospitalization or all- cause death)	7 (1.0%)	24 (3.2%)	18 (1.3%)	62 (4.6%)
Risk reduction	70% (p=0.0024) 710 (p<0.0			

Table 11:Proportion of subjects with ≥1 COVID-19-related hospitalization or all-cause<br/>death through day 29 (COV-2067)

Treatment with REGEN-COV resulted in a statistically sign ficant re in the LS mean viral load (log<sub>10</sub> copies/mL) from baseline to Day 7 comp. ed/ placebo (-0.71  $\log_{10}$  copies/mL for 600 mg dose of casirivimab and 600 mg of imdevinab and -0.2 log<sub>10</sub> copies/mL for 2,400 mg; p<0.0001). Reductions were observed in the everal mFAS opulation and in other <sup>o</sup> copies/mL or who were seronegative at subgroups, including those with baseline viral load baseline. Consistent effects were observed for tual doses, indicating the absence of a the div dose effect. Figure 1 shows the mean change from ba eline in SARS-COV-2 viral load to Day 15.

2

Figure 1: Change from Baseline in SARS-COV-2 Viral Load (log<sub>10</sub> copies/mL) to Day 15 (COV-2067)



REGEN-COV 1.2 g IV = 600 mg casiri simab and 600 mg of indevinab administered intravenously REGEN-COV 2.4 g IV = 1,200 mg of restrivinab and 1,200 mg of indevinab administered intravenously

The median time to sampto h restriction, as recorded in a trial-specific daily symptom diary, was 10 days for REGEN-30V treated subjects, as compared with 14 days for placebo-treated subjects (p=0.0001 for 600 mg of casirivimab and 600 mg of imdevimab vs. placebo; p<0.0001 for 1,200 mg of casirivimab and 1,200 mg of imdevimab vs. placebo). Symptoms assessed were fever, chills, sore throat, cough, shortness of breath/difficulty breathing, nausea, vomiting, diarrhea, headache, red/watery eyes, body aches, loss of taste/smell, fatigue, loss of appetite, confusion, dizziness, pressure/tight chest, chest pain, stomachache, rash, sneezing, sputum/phlegm, runny nose. Time to COVID-19 symptom resolution was defined as time from randomization to the first day during which the subject scored 'no symptom' (score of 0) on all of the above symptoms except cough, fatigue, and headache, which could have been 'mild/moderate symptom' (score of 1) or 'no symptom' (score of 0).

#### 18.2 Post-exposure Prophylaxis of COVID-19 (COV-2069)

The data supporting this EUA for post-exposure prophylaxis of COVID-19 are based on the efficacy analysis of data from the Phase 3 COV-2069 trial (NCT04452318). This is a randomized, double-blind, placebo-controlled clinical trial studying REGEN-COV (casirivimab

and imdevimab) for post-exposure prophylaxis of COVID-19 in household contacts of individuals infected with SARS-CoV-2 (index case).

The trial enrolled subjects who were asymptomatic and who lived in the same household with a SARS-CoV-2 infected patient. Subjects were randomized 1:1 to a single dose of 600 mg of casirivimab and 600 mg of imdevimab or placebo administered subcutaneously within 96 hours of collection of the index cases' positive SARS-CoV-2 diagnostic test sample.

Subjects with a negative SARS-CoV-2 RT-qPCR test result at baseline (n=2,067) were enrolled and randomized in Cohort A. The primary analysis population included subjects who were SARS-CoV-2 RT-qPCR negative and seronegative at baseline. Of the 1,505 subjects in the primary analysis population, 753 subjects were randomized to receive REGEN-COV and 752 subjects were randomized to placebo. Following randomization and dosing, subjects had SARS-CoV-2 RT-qPCR testing via a nasopharyngeal swab every 7 days as well as weekly interviews with the investigator for assessment of COVID-19 symptoms during the 8-day efficacy assessment period. No data were collected on the type or extent the exposure to the index case.

For the primary analysis population at baseline, the media rage thas 44 years (with 9% of subjects ages 65 years or older), 54% of the subjects were knowle, 86% were White, 41% were Hispanic or Latino, and 9% were Black. The baseline cemographics and disease characteristics were well balanced across the casirivimab and implyingly and placebo treatment groups.

subjects who developed RT qPCR-The primary efficacy endpoint was the prop rtion o. confirmed COVID-19 through Day 29. In t e primar analysis population (RT-qPCR negative and seronegative at baseline), there was n 8. % risk reduction in the development of COVID-19 with REGEN-COV treatment versus placebo [11/753 (1%) and 59/752 (8%); adjusted odds ratio 0.17; p<0.0001]. Figure 2 show the c put tive incidence of COVID-19 through Day 29. Similar results were obtained h a sensitivity analysis that included RT-qPCR negative subjects at baseline, regardless of bas line serological status, where there was an 82% risk reduction in wit' REGEN-COV treatment versus placebo. There was a 66% RT-qPCR-confirmed Q roportion of varticipants with any RT-qPCR-confirmed SARS-CoV-2 risk reduction in the infection (symptomat asymptomatic) with REGEN-COV treatment versus placebo [36/753] (5%) and 107/752 (14%) adjusted odds ratio 0.31; p<0.0001].

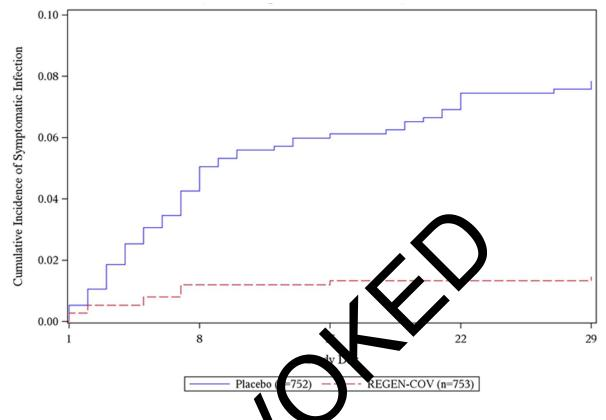


Figure 2: Cumulative Incidence of Symptomatic COVID-19 (COV-2069 Cohort A)

In a post-hoc analysis in the subgroup of subjects who met the criteria for high risk for progression to severe COVID-10 (as su whin Section 2), there was a 76% risk reduction in COVID-19 with REGEN-COV treatment versus placebo [10/570 (2%) vs 42/567 (7%); adjusted odds ratio 0.22; p<0.0001].

In Cohort B, asymptomatic cubiects with a positive SARS-CoV-2 RT-qPCR test result at baseline (n=311) were prolled and randomized 1:1 to REGEN-COV or placebo. In a post-hoc analysis of the overall combined Cohort A and Cohort B (regardless of serology status at baseline), there was a 62% risk reduction in COVID-19 with REGEN-COV treatment versus placebo [46/1201 (4%) vs 119/1177 (10%); adjusted odds ratio 0.35; p<0.0001].

# **19 HOW SUPPLIED/STORAGE AND HANDLING**

#### **How Supplied**

Co-formulated casirivimab and imdevimab injection is a sterile, preservative-free, clear to slightly opalescent, colorless to pale yellow solution supplied in a vial. Refer to Table 12.

Casirivimab injection is a sterile, preservative-free, clear to slightly opalescent, colorless to pale yellow solution supplied in a vial. Refer to Table 13.

Imdevimab injection is a sterile, preservative-free, clear to slightly opalescent, colorless to pale yellow solution supplied in a vial. Refer to Table 13.

#### **REGEN-COV** (casirivimab and imdevimab) injection is available as:

- 1. A single vial which contains two antibodies co-formulated in a 1:1 ratio of casirivimab and imdevimab (Table 12).
- 2. Individual antibody solutions in separate vials, which may be supplied in separate cartons (Table 13) or together in a single carton (also referred to as a co-packaged carton) (Table 14), or in a dose pack (Table 15).

Table 12:	Co-Formulated Casirivimab and Imdevimab
-----------	---

Antibody	Concentration	Package Size	NDC Number
REGEN-COV (casirivimab and imdevimab)	600 mg/600 mg per 10 mL (60 mg/60 mg per mL)	1 vial per carton	1755-039-01

# INDIVIDUAL CASIRIVIMAB AND IMDEVIRIAL SOLUMONS MUST BE ADMINISTERED TOGETHER.

Table 13:	Individual	Package	Size
1 abic 10.	Individual	I achage	

Antibody	Concentration	Package Size	NDC Number
Casirivimab	1,332 mg/111 mL	1 vial per carton	61755-024-01
REGN10933	36 mg/	1 vial per carton	61755-026-01
	(120 mg/m/2) 1,3 2 mg/ 1.1 mL	1 vial per carton	61755-025-01
Imdevimab	(Izv-ng/mL)	-	
<b>REGN10987</b>	300 mg/2.5 mL (120 mg/mL)	1 vial per carton	61755-027-01

Each co-packaged carton contains 1 vial of casirivimab and 1 vial of imdevimab. Refer to Table 14.

Table 14:	Casirivimab and Imdevimab Co-Packaged Carton
-----------	--

Co-Packaged Carton Contents	Co-Packaged Components	Concentration	Co-Packaged Carton NDC Number
2 Vials	<b>1 vial of casirivimab</b> (NDC 61755-024-00)	1,332 mg/11.1 mL (120 mg/mL)	61755-042-02
	<b>1 vial of imdevimab</b> (NDC 61755-025-00)	1,332 mg/11.1 mL (120 mg/mL)	

2 Vials	<b>1 vial of casirivimab</b> (NDC 61755-026-00)	300 mg/2.5 mL (120 mg/mL)	61755-045-02
	<b>1 vial of imdevimab</b> (NDC 61755-027-00)	300 mg/2.5 mL (120 mg/mL)	

Each REGEN-COV dose pack contains sufficient number of vials of casirivimab [REGN10933] and imdevimab [REGN10987] to prepare up to two treatment doses (600 mg of casirivimab and 600 mg of imdevimab). Refer to Table 15.

<b>REGEN-COV</b> Dose Pack Size	REGEN-COV Dose Pack	Concentration	REGEN-COV Dose Pack
	Components		NDC Number
	1 vial of casirivimab REGN10933	1,332 mg/11.1 ml	
2 Cartons	(NDC 61755-024-01)	(120 mg/mL)	61755-035-02
	1 vial of imdevimab	1,332 m (114 mL	
	<b>REGN10987</b> (NDC 61755-025-01)	(1.0 mgmL)	
	4 vials of casirivimab	3 mg/2.3 mL	
8 Cartons	<b>REGN10933</b> (NDC 61755-026-01)	(12 mg/mL)	61755-036-08
	4 vials of imdevia b	00 mg/2.5 mL	
	<b>REGN10987</b> (NDC 61755-021-01)	(120 mg/mL)	
	1 vial of casipivimab	1,332 mg/11.1 mL	
5 Cartons	<b>RECN/0933</b> (N=561, 5-024-01)	(120 mg/mL)	61755-037-05
	• vial of indevimab	300 mg/2.5 mL	
	<b>REGN10987</b>	(120 mg/mL)	
	(NDC 61755-027-01)		
	4 vials of casirivimab REGN10933	300 mg/2.5 mL (120 mg/mL)	
5 Cartons	(NDC 61755-026-01)	(120 mg/mL)	61755-038-05
	1 vial of imdevimab REGN10987	1,332 mg/11.1 mL	
	(NDC 61755-025-01)	(120 mg/mL)	

Table 15:	Dose Pack Providing 1,200 mg Casirivimab and 1,200 mg Imdevimab
Table 13.	Dose I ack I forluing 1,200 mg Cash frinab and 1,200 mg finderinab

#### Storage and Handling

Casirivimab is preservative-free. Discard any unused portion. Imdevimab is preservative-free. Discard any unused portion. Store unopened casirivimab and imdevimab vials in a refrigerator at  $2^{\circ}$ C to  $8^{\circ}$ C ( $36^{\circ}$ F to  $46^{\circ}$ F) in the original carton to protect from light. Unopened vials may be stored in the original carton at room temperature [up to  $25^{\circ}$ C ( $77^{\circ}$ F)] and must be used within 30 days. If not used in the 30 days, discard vials.

#### DO NOT FREEZE. DO NOT SHAKE. DO NOT EXPOSE TO DIRECT LIGHT.

Solution in vial requires dilution prior to intravenous administration. The prepared infusion solution is intended to be used immediately. If immediate administration is not possible, store diluted casirivimab and imdevimab infusion solution in the refrigerator at 2°C to 8°C (36°F to 46°F) for no more than 36 hours or at room temperature up to 25°C (77°F) for no more than 4 hours. If refrigerated, allow the infusion solution to equilibrate to room temperature for approximately 30 minutes prior to administration.

The prepared syringes should be administered immediately. If immediate administration is not possible, store the prepared casirivimab and imdevimab syringes in the realigerator between 2°C to 8°C (36°F to 46°F) for no more than 24 hours, or at room trapers use us to 25°C (77°F) for no more than 8 hours. If refrigerated, allow the syringes to equilibrate to the methematic for approximately 20 minutes prior to administration.

# 20 PATIENT COUNSELING INFORMAN DN

Patients treated with REGEN-COV (casiriy mab and indevimab) should continue to self-isolate and use infection control measures (e.g., weat mask collate, social distance, avoid sharing personal items, clean and disinfect "high buch surfaces, and frequent handwashing) according to CDC guidelines. Also see Fact Short for Patients, Parents and Caregivers.

# 21 CONTACT INFORMATIO

For additional information **init www.REGENCOV.com** If you have questions, prease contact Regeneron at 1-844-734-6643.

# REGENERON

Manufactured by: Regeneron Pharmaceuticals, Inc. 777 Old Saw Mill River Road Tarrytown, NY 10591-6707 ©2021 Regeneron Pharmaceuticals, Inc. All rights reserved. Revised: 12/2021