

# Clinical Considerations for Evaluating Benefit Versus Risk for Artificial Womb Technology Development Programs



### An N. Massaro, M.D.

Supervisory Medical Officer
Neonatology & Rare Pediatric Disease Team
Office of Pediatric Therapeutics (OPT)
Office of Clinical Policy and Programs (OCPP)
Office of the Commissioner (OC) | US FDA

Pediatric Advisory Committee – September 19, 2023

# 21 CFR 50 Subpart D – Additional Safeguards for Children in Clinical Investigations




Section 50.52: Clinical investigations involving *greater than minimal risk* but presenting *prospect of direct benefit* to individual subjects

- (a) The *risk is justified* by the *anticipated benefit* to the subjects;
- (b) The relation of the anticipated benefit to the risk is <u>at least as</u> <u>favorable to the subjects as that presented by available alternative</u> <u>approaches</u>; and
- (c) Adequate provisions are made for soliciting the assent of the children and permission of their parents or guardians





# Benefit versus Risk – Required for Marketing Authorization



#### ARTIFICIAL WOMB TECHONOLOGIES FOR TREATMENT OF EXTREMELY PRETERM INFANTS



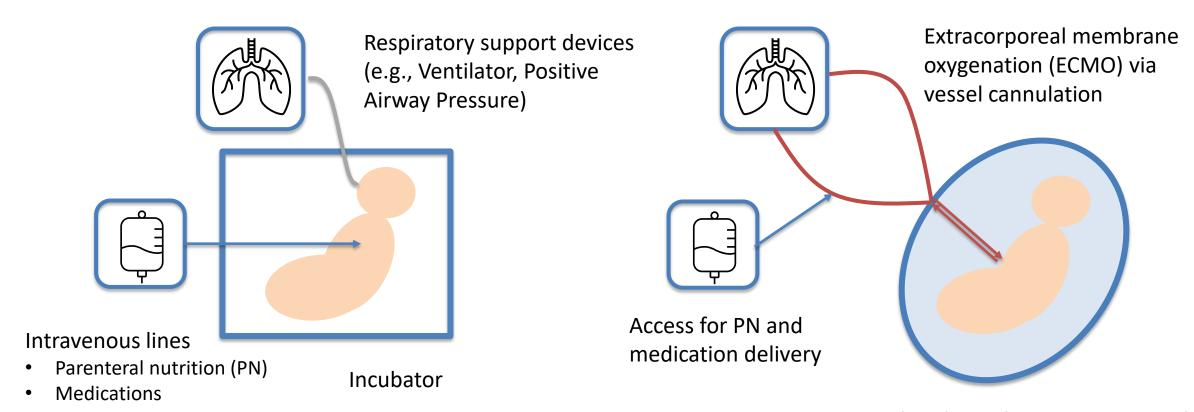
# Benefit versus Risk - Required for investigation in children





#### **CURRENT STANDARD OF CARE**

#### **ARTIFICIAL WOMB TECHNOLOGY**



Simulated womb environment with maintenance of fluid-filled lungs

## **CURRENT STANDARD OF CARE**

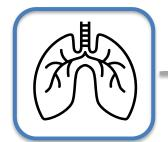


#### Known morbidities

may be contributed to by iatrogenic insults



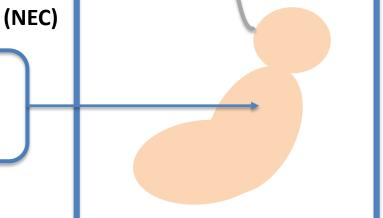
- Central Line Associated Blood Stream Infection (CLABSI)
- Parenteral nutrition-associated liver disease (PNALD)



- Ventilator-induced lung injury
- Oxygen toxicity
- Ventilator-associated pneumonia

Bronchopulmonary Dysplasia (BPD)
Retinopathy of prematurity (ROP)

Necrotizing Enterocolitis (NEC) SEPSIS



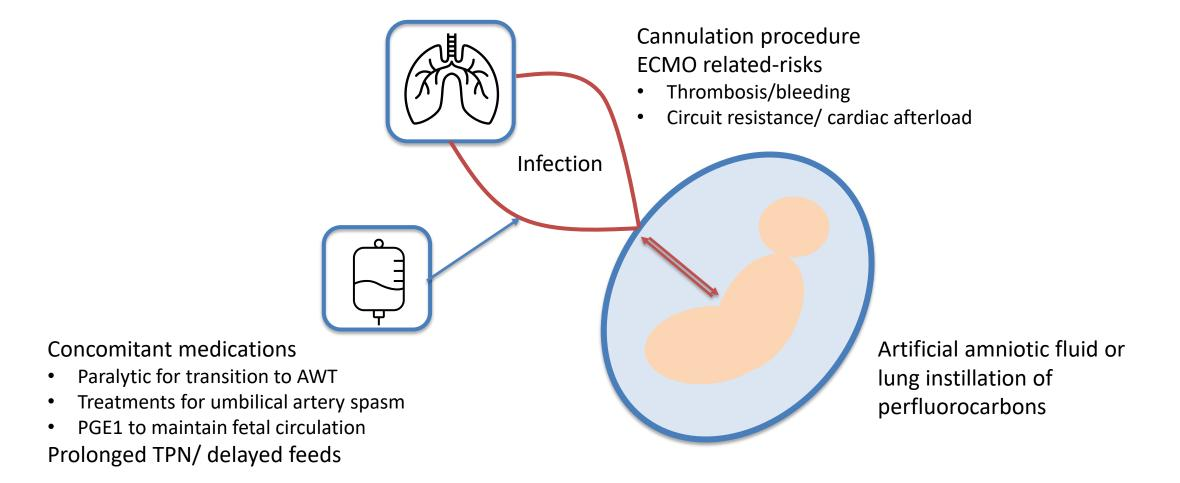
Intraventricular hemorrhage (IVH)
Periventricular leukomalacia (PVL)
Neurodevelopmental Impairment (NDI)

- Inadequate metabolic & physiologic support
- Noxious exposures from the NICU environment and concomitant medications

# ARTIFICIAL WOMB TECHNOLOGY



#### Potential device related risks

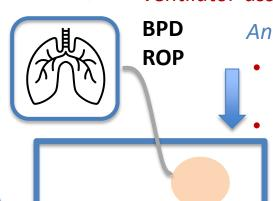


# REQUIREMENTS FOR A FIH TRIAL OF AWT



# SUPPORT FOR PROSPECT OF DIRECT BENEFIT

- Ventilator-induced lung injury
  - Oxygen toxicity
  - Ventilator-associated pneumonia



**PNALD** 

CLABSI

**SEPSIS** 

**NEC** 

Animal models

Inadequate metabolic & physiologic support

Noxious exposures

IVH/PVL NDI

#### SAFETY/ ADEQUATE RISK MITIGATION


Cannulation procedure ECMO related-risks

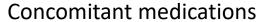
- Thrombosis/bleeding
- Circuit resistance/ cardiac afterload

Animal models +
Clinical experience data

Infection







- Paralytic for transition to AWT
- Treatments for umbilical artery spasm
  - PGE1 to maintain fetal circulation
    Prolonged TPN/ delayed feeds

Artificial amniotic fluid/PFC



#### ARTIFICIAL WOMB TECHONOLOGIES FOR TREATMENT OF EXTREMELY PRETERM INFANTS



# Benefit versus Risk - Required for investigation in children



# **FDA Presentations**



- Background on Artificial Womb Technologies (AWTs)
   Kal Molla, MS
- FDA's Regulatory Safeguards for Children Involved in Clinical Trials: Considerations for Artificial Womb Technologies
   Elizabeth L. Durmowicz, MD
- Clinical Considerations for Evaluating Benefit Versus Risk for Artificial Womb Technology Development Programs
   An N. Massaro, MD

### **Clarifying Questions**

 Animal Model Considerations for AWT Annabelle Crusan DVM, MS

