Introduction

This electronic sortable spreadsheet template can be used to fulfill data submission requests for FDA in accordance with the Food Traceability Rule as outlined in 21 CFR Part 1 Subpart S. *This template is* presented for illustrative purposes. You are not required to use this specific electronic sortable spreadsheet template to comply with the rule.

Each tab represents a critical tracking event (CTE) and contains all of the corresponding key data elements (KDEs) for that CTE. Within each tab, each column header represents a required KDE and has a hyperlink to the corresponding provision for your reference. You can also refer to 21 CFR 1.1310 for any definitions related to the rule. For convenience, the definitions are listed on an accompanying tab with hyperlinks to the corresponding provisions. The template includes a tab for each CTE listed in the Food Traceability Rule, but you do not have to complete every tab when fulfilling a data request for FDA. The relevant tab(s) should be completed based on the CTE(s) you perform related to the data request provided by FDA.

Some of the KDEs within the rule contain multiple pieces of data. Within this template, all of these KDEs have been separated into multiple columns. For example, the location description KDE spans multiple columns to individually capture all of the information required under that KDE. Refer to 21 CFR 1.1310 for the definitions for location description and product description, which detail the multiple pieces of data for each.

Food Traceability Rule Term	Definition
Commingled raw agricultural commodity	means any commodity that is combined or mixed after harvesting but before processing, except that the term "commingled raw agricultural commodity" does not include types of fruits and vegetables that are rapacking, and holding of produce for human consumption in part 112 of this chapter apply. For the purpose of this definition, a commodity is "combined or mixed" only when the combination or mixing involves for obtained from a fishing vessel, a commodity is "combined or mixed" only when the combination or mixing involves food from different landing vessels and occurs after the vessels have landed. Also, for the purpose of the commodity, such as canning, cooking, freezing, dehydration, milling, grinding, pasteurization, or homogenization.
Cooling	means active temperature reduction of a raw agricultural commodity using hydrocooling, icing (except icing of seafood), forced air cooling, vacuum cooling, or a similar process.
Critical tracking event	means an event in the supply chain of a food involving the harvesting, cooling (before initial packing), initial packing of a raw agricultural commodity other than a food obtained from a fishing vessel, first land-base transformation of the food.
Farm	means farm as defined in § 1.328. For producers of shell eggs, "farm" means all poultry houses and grounds immediately surrounding the poultry houses covered under a single biosecurity program, as set forth in
First land-based receiver	means the person taking possession of a food for the first time on land directly from a fishing vessel.
Fishing vessel	means any vessel, boat, ship, or other craft which is used for, equipped to be used for, or of a type which is normally used for fishing or aiding or assisting one or more vessels at sea in the performance of any active refrigeration, transportation, or processing, as set forth in the Magnuson-Stevens Fishery Conservation and Management Act (16 U.S.C. 1802(18)).
Food Traceability List	means the list of foods for which additional traceability records are required to be maintained, as designated in accordance with section 204(d)(2) of the FDA Food Safety Modernization Act. The term "Food Trace foods as ingredients, provided that the listed food that is used as an ingredient remains in the same form (e.g., fresh) in which it appears on the list.
Harvesting	applies to farms and farm mixed-type facilities and means activities that are traditionally performed on farms for the purpose of removing raw agricultural commodities from the place they were grown or raised a raw agricultural commodities, or on processed foods created by drying/dehydrating a raw agricultural commodity without additional manufacturing/processing, on a farm. Harvesting does not include activities th section 201(gg) of the Federal Food, Drug, and Cosmetic Act. Examples of harvesting include cutting (or otherwise separating) the edible portion of the raw agricultural commodity from the crop plant and removing stems). Examples of harvesting also include cooling, field coring, filtering, gathering, hulling, shelling, sifting, threshing, trimming of outer leaves of, and washing raw agricultural commodities grown on a farm.
Holding	means storage of food and also includes activities performed incidental to storage of a food (e.g., activities performed for the safe or effective storage of that food, such as fumigating food during storage, and dry not create a distinct commodity (such as drying/dehydrating hay or alfalfa)). Holding also includes activities performed as a practical necessity for the distribution of that food (such as blending of the same raw ag that transform a raw agricultural commodity into a processed food as defined in section 201(gg) of the Federal Food, Drug, and Cosmetic Act. Holding facilities could include warehouses, cold storage facilities, sto
Initial packing	means packing a raw agricultural commodity (other than a food obtained from a fishing vessel) for the first time.
Key data element	means information associated with a critical tracking event for which a record must be maintained and/or provided in accordance with this subpart.
Kill step	means lethality processing that significantly minimizes pathogens in a food.
Location description	means key contact information for the location where a food is handled, specifically the business name, phone number, physical location address (or geographic coordinates), and city, State, and zip code for dome
Manufacturing/processing	means making food from one or more ingredients, or synthesizing, preparing, treating, modifying, or manipulating food, including food crops or ingredients. Examples of manufacturing/processing activities includ drying/dehydrating raw agricultural commodities to create a distinct commodity (such as drying/dehydrating grapes to produce raisins), evaporating, eviscerating, extracting juice, formulating, freezing, grinding, h atmosphere packaging), pasteurizing, peeling, rendering, treating to manipulate ripening, trimming, washing, or waxing. For farms and farm mixed-type facilities, manufacturing/processing does not include activit
Mixed-type facility	means an establishment that engages in both activities that are exempt from registration under section 415 of the Federal Food, Drug, and Cosmetic Act and activities that require the establishment to be register establishment that is a farm, but also conducts activities outside the farm definition that require the establishment to be registered.
Nonprofit food establishment	means a charitable entity that prepares or serves food directly to the consumer or otherwise provides food or meals for consumption by humans or animals in the United States. The term includes central food bar nonprofit food establishment, the establishment must meet the terms of section 501(c)(3) of the U.S. Internal Revenue Code (26 U.S.C. 501(c)(3)).
Packing	means placing food into a container other than packaging the food and also includes re-packing and activities performed incidental to packing or re-packing a food (e.g., activities performed for the safe or effectiv or conveying incidental to packing or re-packing)), but does not include activities that transform a raw agricultural commodity into a processed food as defined in section 201(gg) of the Federal Food, Drug, and Co

raw agricultural commodities to which the standards for the growing, harvesting, food from different farms under different company management; except that for food pose of this definition, the term "processing" means operations that alter the general

ased receiving of a food obtained from a fishing vessel, shipping, receiving, or

in § 118.3 of this chapter.

ctivity relating to fishing, including, but not limited to, preparation, supply, storage,

ceability List" includes both the foods specifically listed and foods that contain listed

d and preparing them for use as food. Harvesting is limited to activities performed on that transform a raw agricultural commodity into a processed food as defined in wing or trimming part of the raw agricultural commodity (e.g., foliage, husks, roots, or

rying/dehydrating raw agricultural commodities when the drying/dehydrating does agricultural commodity and breaking down pallets), but does not include activities torage silos, grain elevators, and liquid storage tanks.

mestic locations and comparable information for foreign locations, including country.

ude: Baking, boiling, bottling, canning, cooking, cooling, cutting, distilling, g, homogenizing, irradiating, labeling, milling, mixing, packaging (including modified ivities that are part of harvesting, packing, or holding.

ered. An example of such a facility is a "farm mixed-type facility," which is an

banks, soup kitchens, and nonprofit food delivery services. To be considered a

tive packing or re-packing of that food (such as sorting, culling, grading, and weighing Cosmetic Act.

Food Traceability Rule Term	Definition
Person	includes an individual, partnership, corporation, and association.
Point of contact	means an individual having familiarity with an entity's procedures for traceability, including their name and/or job title, and their phone number.
Produce	means produce as defined in § 112.3 of this chapter.
Product description	means a description of a food product and includes the product name (including, if applicable, the brand name, commodity, and variety), packaging size, and packaging style. For seafood, the product name may inc
Raw agricultural commodity	means "raw agricultural commodity" as defined in section 201(r) of the Federal Food, Drug, and Cosmetic Act.
Receiving	means an event in a food's supply chain in which a food is received by someone other than a consumer after being transported (e.g., by truck or ship) from another location. Receiving includes receipt of an intracor to another location at a different street address of the firm.
Reference document	means a business transaction document, record, or message, in electronic or paper form, that may contain some or all of the key data elements for a critical tracking event in the supply chain of a food. A reference document types may include, but are not limited to, bills of lading, purchase orders, advance shipping notices, work orders, invoices, database records, batch logs, production logs, field tags, catch certificates, and i
Reference document number	means the identification number assigned to a specific reference document.
<u>Restaurant</u>	means a facility that prepares and sells food directly to consumers for immediate consumption. "Restaurant" does not include facilities that provide food to interstate conveyances, central kitchens, and other similar
	(1) Entities in which food is provided to humans, such as cafeterias, lunchrooms, cafes, bistros, fast food establishments, food stands, saloons, taverns, bars, lounges, catering facilities, hospital kitchens, day care kit
	(2) Pet shelters, kennels, and veterinary facilities in which food is provided to animals are restaurants.
Retail food establishment	means an establishment that sells food products directly to consumers as its primary function. The term "retail food establishment" includes facilities that manufacture, process, pack, or hold food if the establishm it manufactures, processes, packs, or holds, directly to consumers. A retail food establishment's primary function is to sell food directly to consumers if the annual monetary value of sales of food products directly to other buyers. The term "consumers" does not include businesses. A "retail food establishment" includes grocery stores, convenience stores, and vending machine locations. A "retail food establishment" also include primary function.
	(1) Sale of food directly to consumers from an establishment located on a farm includes sales by that establishment directly to consumers:
	(i) At a roadside stand (a stand situated on the side of or near a road or thoroughfare at which a farmer sells food from his or her farm directly to consumers) or farmers' market (a location where one or more local
	(ii) Through a community supported agriculture program. Community supported agriculture (CSA) program means a program under which a farmer or group of farmers grows food for a group of shareholders (or su includes CSA programs in which a group of farmers consolidate their crops at a central location for distribution to shareholders or subscribers; and
	(iii) At other such direct-to-consumer sales platforms, including door-to-door sales; mail, catalog and internet order, including online farmers' markets and online grocery delivery; religious or other organization baz
	(2) Sale of food directly to consumers by a farm-operated business includes the sale of food by that farm-operated business directly to consumers:
	(i) At a roadside stand (a stand situated on the side of or near a road or thoroughfare at which a farmer sells food from his or her farm directly to consumers) or farmers' market (a location where one or more local
	(ii) Through a community supported agriculture program. Community supported agriculture (CSA) program means a program under which a farmer or group of farmers grows food for a group of shareholders (or su includes CSA programs in which a group of farmers consolidate their crops at a central location for distribution to shareholders or subscribers; and
	(iii) At other such direct-to-consumer sales platforms, including door-to-door sales; mail, catalog and internet order, including online farmers' markets and online grocery delivery; religious or other organization baz
	(3) For the purposes of this definition, "farm-operated business" means a business that is managed by one or more farms and conducts manufacturing/processing not on the farm(s).

include the species and/or acceptable market name.

company shipment of food from one location at a particular street address of a firm

nce document may be established by you or obtained from another person. Reference nd receipts.

milar facilities that do not prepare and serve food directly to consumers.

kitchens, and nursing home kitchens are restaurants; and

hment's primary function is to sell from that establishment food, including food that ly to consumers exceeds the annual monetary value of sales of food products to all ludes certain farm-operated businesses selling food directly to consumers as their

cal farmers assemble to sell food from their farms directly to consumers);

r subscribers) who pledge to buy a portion of the farmer's crop(s) for that season. This

bazaars; and State and local fairs.

cal farmers assemble to sell food from their farms directly to consumers);

r subscribers) who pledge to buy a portion of the farmer's crop(s) for that season. This

bazaars; and State and local fairs.

Food Traceability Rule Term	Definition
Shipping	means an event in a food's supply chain in which a food is arranged for transport (e.g., by truck or ship) from one location to another location. Shipping does not include the sale or shipment of a food directly to a intracompany shipment of food from one location at a particular street address of a firm to another location at a different street address of the firm.
Traceability lot	means a batch or lot of food that has been initially packed (for raw agricultural commodities other than food obtained from a fishing vessel), received by the first land-based receiver (for food obtained from a fishing vessel), received by the first land-based receiver (for food obtained from a fishing vessel).
Traceability lot code	means a descriptor, often alphanumeric, used to uniquely identify a traceability lot within the records of the traceability lot code source.
Traceability lot code source	means the place where a food was assigned a traceability lot code.
Traceability lot code source reference	means an alternative method for providing FDA with access to the location description for the traceability lot code source as required under this subpart. Examples of a traceability lot code source reference includ traceability lot code source or a web address that provides FDA with the location description for the traceability lot code source.
<u>Transformation</u>	means an event in a food's supply chain that involves manufacturing/processing a food or changing a food (e.g., by commingling, repacking, or relabeling) or its packaging or packing, when the output is a food on t food or activities preceding that event (e.g., harvesting, cooling).
Transporter	means a person who has possession, custody, or control of an article of food for the sole purpose of transporting the food, whether by road, rail, water, or air.
You	means a person subject to this subpart under § 1.1300.

o a consumer or the donation of surplus food. Shipping includes sending an

ishing vessel), or transformed.

lude, but are not limited to, the FDA Food Facility Registration Number for the

on the Food Traceability List. Transformation does not include the initial packing of a

Location Description for the Immediate Subsequent Recipient (other than a transporter) Business Name (Name of the Company Operating the Location Receiving the Food)	Location Description for the Immediate Subsequent Recipient (other than a transporter) Phone Number (Phone Number to Call the Location Receiving the Food)	Location Description for the Immediate Subsequent Recipient (other than a transporter) Street Address or Geographic Coordinates (Street Address or Geographic Coordinates of the Actual Location Where the Food is Received)	<u>Location Description for the Immediate Subsequent</u> <u>Recipient (other than a transporter)</u> <u>City</u>	Location Description for the Immediate Subsequent Recipient (other than a transporter) State or Region	<u>Locati</u>
Enter your KDEs Here	Enter your KDEs Here	Enter your KDEs Here	Enter your KDEs Here	Enter your KDEs Here	
		·			

ration Description for the Immediate Subsequent Recipient (other than a transporter) ZIP or Postal Code Location Description for the Immediate Subsequent Recipient (other than a transporter) <u>Country</u>

Enter your KDEs Here

<u>Commodity</u> (e.g., Melon, Lettuce, aquaculture Shrimp)	<u>Variety (if applicable)</u> (e.g., Small White Honeydew, Romaine, Whiteleg Shrimp)	<u>Quantity</u> (e.g., 75, 200)	<u>Unit of Measure</u> (e.g., bins, pounds)	Location Description for the Farm where the Food was Harvested Business Name (Name of the Company Operating the Farm where the food was harvested)	Location Des
Enter your KDEs Here	Enter your KDEs Here	Enter your KDEs Here	Enter your KDEs Here	Enter your KDEs Here	
Enter your KDEs Here	Enter your KDEs Here	Enter your KDEs Here	Enter your KDEs Here	Enter your KDEs Here	

_			
_			· · · · · · · · · · · · · · · · · · ·

Description for the Farm where the Food was	Location Description for the Farm where the Food was
Harvested	Harvested
Phone Number	Street Address or Geographic Coordinates
Number to Call the Farm where the food was	(Street Address or Geographic Coordinates for the Farm
harvested)	where the Food was Harvested)

Enter your KDEs Here


Location Description for the Farm where the Food was <u>Harvested</u> <u>City</u>	Location Description for the Farm where the Food was Harvested State or Region	Location Description for the Farm where the Food was Harvested ZIP or Postal Code	Location Description for the Farm where the Food was Harvested <u>Country</u>	<u>For produce, the name of the field or other growing area</u> from which the food was harvested (which must correspond to the name used by the grower)	For aquact pond, pool, f (which must
Enter your KDEs Here	Enter your KDEs Here	Enter your KDEs Here	Enter your KDEs Here	Enter your KDEs Here	

uacultured food, the name of the container (e.g., ool, tank, cage) from which the food was harvested nust correspond to the container name used by the <u>aquaculture farmer)</u>

<u>Harvest Date</u> (mm/dd/yyyy)

Enter your KDEs Here

<u>Reference Document Type</u> (e.g., Harvest log, invoice, sales receipt)	<u>Reference Document Number</u> (e.g., Entries 395 402, INV 750A, No. 23 10284)	<u>Reference Document Type2</u> (<u>Additional reference document type related to this food's</u> <u>harvest if needed)</u>	<u>Reference Document Number2</u> (Corresponding number of the additional reference document if needed)
Enter your KDEs Here	Enter your KDEs Here	Enter your KDEs Here	Enter your KDEs Here



Location Description for the Immediate Subsequent Recipient (other than a transporter) <u>Country</u>

<u>Commodity</u>

(e.g., Melon, Lettuce, aquaculture Shrimp)

Enter your KDEs Here

<u>Variety (if applicable)</u>	Quantity	<u>Unit of Measure</u>	Location Description for where the Food was Cooled Business Name	Location Description for where the Food was Cooled Phone Number	Location Description for where the Food was Cooled Street Address or Geographic Coordinates
(e.g., Small White Honeydew, Romaine, Whiteleg Shrimp)	<u>(e.g., 75, 200)</u>	<u>(e.g., bins, pounds)</u>	(Name of the Company Operating the Location that cooled the food)	(Phone Number to Call the Location that cooled the food)	(Street Address or Geographic Coordinates of the Actual Location where the Food was Cooled)

| Enter your KDEs Here |
|----------------------|----------------------|----------------------|----------------------|----------------------|----------------------|
| | | | | | |
| | | | | | |

Location Description for where the Food was Cooled State or Region

Enter your KDEs Here

Location Description for where the Food was Cooled Location Description for where the Food was Cooled Location Description for where the Food was Location Description for the Farm where the Food was
--

| Enter your KDEs Here |
|----------------------|----------------------|----------------------|----------------------|----------------------|----------------------|
| | | | | | |

_			

Enter your KDEs Here

Location Description for the Farm where the Food was <u>Harvested</u> <u>ZIP or Postal Code</u>	Location Description for the Farm where the Food was <u>Harvested</u> <u>Country</u>	Reference Document Type (e.g., Production log, Work Order)	<u>Reference Document Number</u> (e.g., Entries 395 402, WO 719 2043)	<u>Reference Document Type2</u> (Additional reference document type related to the cooling. of this food if needed)	<u>Reference Document Number2</u> (Corresponding number of the additional reference document if needed)
Enter your KDEs Here	Enter your KDEs Here	Enter your KDEs Here	Enter your KDEs Here	Enter your KDEs Here	Enter your KDEs Here

Cooling

Commodity of the food received (e.g., Melon, Lettuce, aquaculture Shrimp)	Variety (if applicable) of the food received	Receive Date (mm/dd/yyyy)	Quantity of the food received	Unit of Measure of the food received (e.g., bins, pounds)	Location Description for the Farm where the Food was Harvested Business Name (Name of the Company Operating the Farm where the food was harvested)	<u>Harvested</u> <u>Phone Number</u>	Location Description for the Farm where the Food was Harvested	Location Description for the Farm where the Food was Harvested	Location Description for the Farm where the Food was <u>Harvested</u>	Location Description for the Farm where the Food was <u>Harvested</u> 20P or Postal Code	Location Description for the Farm where the Food was Harvested <u>Country</u>
Enter your KDEs Here	Enter your KDEs Here	Enter your KDEs Here	Enter your KDEs Here	Enter your KDEs Here	Enter your KDEs Here	Enter your KDEs Here	Enter your KDEs Here	Enter your KDEs Here	Enter your KDEs Here	Enter your KDEs Here	Enter your KDEs Here

For Produce, the Name of the Field or Other Growing Area from which the Food was Harvested (which must correspond to the name used by the grower)	For Aquacultured food, the Name of the Container (e.g., pond, pool, tank, case) from which the Food was Harvested (which must correspond to the container name used by the <u>aquaculture farmer</u>)	Harvester Business Name	Harvester Phone Number	<u>Harvesting Date</u> (mm/dd/yyy)	Location Description for where the Food was Cooled (if applicable)_ Business Name Name of the Company Operation; the Location that cooles the food)	Location Description for where the Food was Cooled (ff <u>applicable</u>)	Location Description for where the Food was Cooled (if generatives) and the second sec	Location Description for where the Food was Cooled (if applicable)	Location Description for where the Food was Cooled (f applicable)	Location Description for where the Food was Cooled (if applicable) ZIP or Postal Code	Location Description for where the Food was Cooled (If applicable) Country
Enter your KDEs Here	Enter your KDEs Here	Enter your KDEs Here	Enter your KDEs Here	Enter your KDEs Here	Enter your KDEs Here	Enter your KDEs Here	Enter your KDEs Here	Enter your KDEs Here	Enter your KDEs Here	Enter your KDEs Here	Enter your KDEs Here

<u>Coolinz Date (if applicable)</u> (mm/dd/yyy)	Traceability Lot Code (The Traceability Lot Code you assigned to this packed food)	Product Description of the Parked Food Product Name	Product Description of the Packed Food Brand Name (if applicable) (Marketed Brand of this food product)	<u>Product Description of the Packed Food</u> <u>Commodity (if applicable)</u> (e.g., Melon, Lettuce, aquaculture Shrimp)	Product Description of the Packed Food_ <u>Variety (if applicable)</u> (e.g., Small White Honeydew, Romaine, Whiteles Shrimp)	Product Description of the Packed Food_ Packaging Size (Packaging Configuration OR Count OR Weight + Unit of <u>Measure</u>)	<u>Product Description of the Packed Food</u> <u>Packaging Style</u> (e.g., Cartons, Trays, Cases, Clamshell, etc.)	Quantity of Packed Food (e.g., 6, 25, 100, 200)	Unit of Measure of Packed Food	Location Description for where you initially Packed the Food (i.e., the Traceability Lot Code Source) <u>Business Name</u> (Name of the Company Operating the Location where you Initially Packet the Food)	(i.e., the Traceability Lot Code Source) Phone Number
Enter your KDEs Here	Enter your KDEs Here	Enter your KDEs Here	Enter your KDEs Here	Enter your KDEs Here	Enter your KDEs Here	Enter your KDEs Here	Enter your KDEs Here	Enter your KDEs Here	Enter your KDEs Here	Enter your KDEs Here	Enter your KDEs Here

Location Description for where you initially Packed the Food Lize, the Traceability Lat Code Source)_ Street Address or Geographic Coordinates of Street Address or Geographic Coordinates of the Actual Location where you initially Packed the Food	Location Description for where you initially Packed the Food (i.e., the Traceability Lot Code Source) City	Location Description for where you Initially Packed the Food (Le., the Traceability Lot Code Source) State or Region	Location Description for where you initially Packed the Foo (i.e., the Traceability Lot Code Source). 2/P or Postal Code	d <u>Location Description for where you Initially Packed the</u> (i.e., the Traceability Lot Code Source)_ <u>Country</u>	Tracesbility Lot Code Source Reference (if applicable) Food (Shareable reference (e.g., URI, FDA FFRN) to assis along the supply chain, which FDA can use to access the Location Description where the Traceability Lot Code was assigned)	<u>Initial Packing Date</u> <u>(mm/dd/yyyy)</u>	<u>Reference Document Type</u> (e.g., Production log, Work Order)	<u>Reference Document Number</u> (e.g., Production Log 123, WO 719 2042)	Reference Document Type2 (Additional reference document type related to the initial packing of this food _ if needed)	Reference Document Number2 (Corresponding number of the additional reference document. If needed)
Enter your KDEs Here	Enter your KDEs Here	Enter your KDEs Here	Enter your KDEs Here	Enter your KDEs Here	Enter your KDEs Here	Enter your KDEs Here	Enter your KDEs Here	Enter your KDEs Here	Enter your KDEs Here	Enter your KDEs Here

Location Description for the Grower of Seeds for Sprouting (if available)_ Business Name (Name of the Company Operating the Location that grew. the seeds for sprouting)	<u>(if available)</u> <u>Phone Number</u>	Street Address or Geographic Coordinates	xation Description for the Grower of Seeds for Sprouting ((if available) <u>Gity</u>	cation Description for the Grower of Seeds for Sprouting (if available) State or Region	Location Description for the Grower of Seeds for Sprouting Lo (if available)_ 2P or Postal Code	ation Description for the Grower of Seeds for Sprouting, (if available) <u>Country</u>	Seed Harvesting Date (if available) (mm/dd/yyyy)	Location description for the seed conditioner or processor Business Name (Name of the Company Operating the Location that conditioned or processed the seeds)	Phone Number	Location description for the seed conditioner or processor Street Address or Geographic Coordinates (Street Address or Geographic Coordinates of the Actual Location that Conditioned or Processed the Seeds)	Location description for the seed conditioner or processor	.ocation description for the seed conditioner or processor State or Region	Location description for the seed conditioner or processor _ ZIP or Postal Code
Enter your KDES Here	Enter your KDE5 Here	Enter your KDES Here	Enter your KDES Here	Enter your KDES Here	Enter your KDES Here	Enter your KDES Here	Enter your KDES Here	Enter your KDES Here	Enter your KDES Here	Enter your KDES Here	Enter your KDES Here	Enter your KDES Here	Enter your KDES Here
													<u></u>

					[Name of the Company Operating the Seed Repacking Facility]	g (Phone Number to Call the Seed Repacking Facility)
Enter your KDES Here Enter your KDES Here Enter your KDES Here	Enter your KDES Here Enter your KDES Here	Enter your KDES Here Enter your KDES Here	Enter your KDES Here Enter your KDES Here	Enter your KDES Here Enter your KDES Here	Enter your KDES Here Enter your KDES Here	Enter your KDES Here


Location description for the seed reparking facility (if policible)	Location description for the seed repacking facility (if applicable)	Location description for the seed repacking facility (if <u>applicable)</u> <u>State or Region</u>	Location description for the seed repacking facility (ff applicable)	Location description for the seed repacting facility (if applicable)	<u>Seed Repacking Date (if applicable)</u> (mm/dd/ycys)	<u>Seed Lot Code</u> Assigned by the Repacker (if applicable)	Location description for the seed supplier	Location description for the seed supplier <u>Phone Number</u> (Phone Number to Call the seed supplier)	Location description for the seed supplier Street Address or Geographic Coordinates (Street Address or Geographic Coordinates of the seed supplier)	Location description for the seed supplier City	Location description for the seed supplier	<u>Location description for the seed supplier</u> ZiP or Postal Code	Location description for the seed supplier Country
Enter your KDES Here	Enter your KDES Here	Enter your KDES Here	Enter your KDES Here	Enter your KDES Here	Enter your KDES Here	Enter your KDES Here	Enter your KDES Here	Enter your KDES Here	Enter your KDES Here	Enter your KDES Here	Enter your KDES Here	Enter your KDES Here	Enter your KDES Here
		1				1							

Seed Lot Code Assigned by the Seed Supplier_ Matter Seed Lot	Seed Lot Code Assigned by the Seed Supplier Sub Lot Code	Seed Lot Code Assigned by the Sprouter New Seed Lot	<u>Description of the sends</u> <u>Type or Taxonomic name</u> (e.g., Chickpea sprouts or Vigno radiata)	Description of the sends_ Growing Specifications (e.g., in accordance with GAP standards and/or FDA, addance, USDA certification, seed purity or germination, and the specific contentional)	<u>Description of the seeds</u> <u>Packaging</u> (e.g., 50 Ib poly bog, 25 Ib multi wall paper bag)	Description of the seeds	<u>Receive Date of Seeds by Sprouter</u> (mm/dd/ywyd	Reference Document Type (e.g., Production log, Work Order, Receipt of Goods)	<u>Reference Document Number</u> (e.g., Entries 395 402, WO 719 2043, 24 1102 48)	Reference Document Type2 (Additional reference document type related to the initial patcing of sprovts. If needed)	Reference Document Number2 (Corresponding number of the additional reference. document. If needed)
Enter your KDES Here	Enter your KDES Here	Enter your KDES Here	Enter your KDES Here	Enter your KDES Here	Enter your KDES Here	Enter your KDES Here	Enter your KDES Here	Enter your KDES Here	Enter your KDES Here	Enter your KDES Here	Enter your KDES Here

Commodity of the food received (e.g., Melon, Lettuce, aquaculture Shrimp)	Variety (if applicable) of the food received (e.g., Small White Honeydew, Romaine, Whiteleg Shrimp)	<u>Receive Date</u> (mm/dd/yyyy)	Quantity of the food received (e.g., 75, 200)	Unit of Measure of the food received (e.g., bins, pounds)	Location Description for the Person from whom you Received the Food Business Name (Name of the Company Operating the Location that the Food arrived from)	Location Description for the Person from whom you Received the Food <u>Phone Number</u> (Phone Number to Call the Location that the Food arrived <u>from)</u>
Enter your KDEs Here	Enter your KDEs Here	Enter your KDEs Here	Enter your KDEs Here	Enter your KDEs Here	Enter your KDEs Here	Enter your KDEs Here

<u>Street Address or</u>	ption for the Person from whom you <u>Received the Food</u> ress or Geographic Coordinates Geographic Coordinates of the Actual rom which the food was sent)	Location Description for the Person from whom you Received the Food <u>City</u>
--------------------------	--	---


Enter your KDEs Here



Location Description for the Person from whom you Received the Food _ State or Region	Location Description for the Person from whom you Received the Food ZIP or Postal Code	Location Description for the Person from whom you Received the Food <u>Country</u>	<u>Traceability Lot Code</u> (you assigned). (<u>The Traceability Lot Code you assigned to this packed</u> <u>food)</u>	Product Description of the Packed Food Product Name	Product Description of the Packed Food Brand Name (if applicable) (Marketed Brand of this food product)	Product Description of the Packed Food <u>Commodity (if applicable)</u> (e.g., Melon, Lettuce, Shrimp)
Enter your KDEs Here	Enter your KDEs Here	Enter your KDEs Here	Enter your KDEs Here	Enter your KDEs Here	Enter your KDEs Here	Enter your KDEs Here

Product Description of the Packed Food	Product Description of the Packed Food Packaging Size
(e.g., Small White Honeydew, Romaine, Whiteleg Shrimp)	(Packaging Configuration OR Count OR Weight + Unit of <u>Measure)</u>

Enter your KDEs Here



Product Description of the Packed Food Packaging Style (e.g., Cartons, Trays, Cases, Clamshell, etc.)	Quantity of the Packed Food (e.g., 6, 25, 100, 200)	Unit of Measure of the Packed Food (e.g., cases, reusable plastic containers, tanks, pounds)	Location Description for where you Initially Packed the Food (i.e., the Traceability Lot Code Source) Business Name (Name of the Company Operating the Location where the Traceability Lot Code was assigned).	Location Description for where you Initially Packed the Food (i.e., the Traceability Lot Code Source) Phone Number (Phone Number to Call the Location where the Traceability Lot Code was assigned)	Location Description for where you Initially Packed the Food (i.e., the Traceability Lot Code Source)	Location Description for where you Initially Packed th Food (i.e., the Traceability Lot Code Source)
Enter your KDEs Here	Enter your KDEs Here	Enter your KDEs Here	Traceability Lot Code was assigned). Enter your KDEs Here	Lot Code was assigned). Enter your KDEs Here	Location where you Initially Packed the Food). Enter your KDEs Here	Enter your KDEs Here

 Location Description for where you Initially Packed the
 Location Description for where you Initially Packed the

 Food (i.e., the Traceability Lot Code Source)
 Eood (i.e., the Traceability Lot Code Source)

 State or Region
 ZIP or Postal Code

the

Enter your KDEs Here

Enter your KDEs Here

Location Description for where you Initially Packed the Food (i.e., the Traceability Lot Code Source) <u>Country</u>	Traceability Lot Code Source Reference (if applicable) (Shareable reference (e.g., URL, FDA FFRN) to pass along the supply chain, which FDA can use to access the Location Description where the Traceability Lot Code was assigned)	Initial Packing Date (mm/dd/yyyy)	<u>Reference Document Type</u> (e.g., Production log, Work Order)	<u>Reference Document Number</u> (e.g., Entries 395 402, WO 719 2043)	Reference Document Type2 [Additional reference document type related to the initial_ packing of this food_if needed]	<u>Reference Document Number2</u> (Corresponding number of the additional reference document_if needed)
Enter your KDEs Here	Enter your KDEs Here	Enter your KDEs Here	Enter your KDEs Here	Enter your KDEs Here	Enter your KDEs Here	Enter your KDEs Here

<u>Traceability Lot Code</u> (you assigned) (The Traceability Lot Code you assigned to the food obtained <u>from a fishing vessel)</u>	Species and/or Acceptable Market Name, If the Food is Unpackaged [e.g., Gadhus morhua , Tuna, Homarus americanus , Snapper]	Product Description, If the Food is Packaged Product Name	Product Description, If the Food is Packaged Brand Name (if applicable) (Marketed Brand of this food product)	<u>Product Description, If the Food is Packaged</u> <u>Commodity (if applicable)</u> (e.g., Cod, Tuna, Lobster, Snapper)	<u>Proc</u> (e.g., Ai
Enter your KDEs Here	Enter your KDEs Here	Enter your KDEs Here	Enter your KDEs Here	Enter your KDEs Here	

tlantic Cod, Albacore, American Lobster, Red <u>Snapper)</u> Product Description, If the Food is Packaged Packaging Size

(Packaging Configuration OR Count OR Weight + Unit of <u>Measure</u>)

Enter your KDEs Here

<u>Product Description, If the Food is Packaged</u> <u>Packaging Style</u> (e.g., Cartons, Trays, Cases, Clamshell, etc.)	<u>Quantity</u> <u>(e.g., 300)</u>	<u>Unit of Measure</u> <u>(e.g., kg)</u>	<u>Harvest Date Start</u> (mm/dd/yyyy) (Earliest date of fishing for this trip)	<u>Harvest Date End</u> (mm/dd/yyyy) (Final date of fishing for this trip)	<u>(e.g., NMF</u>

| Enter your KDEs Here |
|----------------------|----------------------|----------------------|----------------------|----------------------|
| | | | | |

Harvest Locations For the Trip

MFS Ocean Geographic code, FAO code, other recognizeable geo reference) Location Description for the First Land Based Receiver (i.e., the Traceability Lot Code Source) Business Name

(Business Name of the First Land Based Receiver)

Enter your KDEs Here

Location Description for the First Land Based Receiver (i.e., the Traceability Lot Code Source) Phone Number	the Traceability Lot Code Source)	Location Description for the First Land Based Receiver (i.e., the Traceability Lot Code Source)	Location Description for the First Land Based Receiver (i.e., the Traceability Lot Code Source)	the Traceability Lot Code Source)	Location I
(Phone Number to Call the First Land Based Receiver)	(Street Address or Geographic Coordinates for the Actual Location where the Food is Received)	<u>Citv</u>	State or Region	ZIP or Postal Code	

Enter your KDEs Here	
----------------------	--

Enter your KDEs Here

Enter your KDEs Here

Enter your KDEs Here

Enter your KDEs Here

n Description for the First Land based Receiver (i.e., the Traceability Lot Code Source) <u>Country</u> Traceability Lot Code Source Reference (if applicable)


(Shareable reference (e.g., URL, FDA FFRN) to pass along the supply chain, which FDA can use to access the Location Description where the Traceability Lot Code was assigned)

Enter your KDEs Here

<u>Landing Date</u> (mm/dd/yyyy)	<u>Reference Document Type</u> (e.g., Weight ticket, Receipt of Goods, Dealers Report)	<u>Reference Document Number</u> (e.g., Ref #538 050, 24 1103 48, 20240125668)	Reference Document Type2 (Additional reference document type related to the first land based receiving of this food if needed)	Reference Document Number2 (Corresponding number of the additional reference document if needed)
Enter your KDEs Here	Enter your KDEs Here	Enter your KDEs Here	Enter your KDEs Here	Enter your KDEs Here

First Land-Based Receiving


<u>Traceability Lot Code</u> (<u>The Traceability Lot Code assigned to the food by the</u> <u>Initial Packer / First Land Based Receiver / person who</u> <u>Transformed the Food</u>)	<u>Quantity</u> (e.g., 6, 25, 100, 200)	<u>Unit of Measure</u> (<u>e.g., cases, reusable plastic containers, tanks, pounds)</u>	Product Description Product Name	Product Description Brand Name (if applicable) (Marketed Brand of this food product).	Product Description	Product Description <u>Variety (if applicable)</u> (e.g., Small White Honeydew, Romaine, Albacore, Queso_ <u>Fresco)</u>	Product Description Packaging Size (Packaging Configuration OR Count OR Weight + Unit of <u>Measure</u>)	<u>Product Description</u> <u>Packaging Style</u> (e.g., Cartons, Trays, Cases, Clamshell, etc.)
Enter your KDEs Here	Enter your KDEs Here	Enter your KDEs Here	Enter your KDEs Here	Enter your KDEs Here	Enter your KDEs Here	Enter your KDEs Here	Enter your KDEs Here	Enter your KDEs Here




Location Description for the Immediate Subsequent Recipient (other than a transporter) Business Name (Name of the Company Operating the Location Receiving the Food)	Location Description for the Immediate Subsequent Recipient (other than a transporter) Phone Number (Phone Number to Call the Location Receiving the Food)	Location Description for the Immediate Subsequent Recipient (other than a transporter) Street Address or Geographic Coordinates (Street Address or Geographic Coordinates of the Actual Location Where the Food is to be Received)	Location Description for the Immediate Subsequent Recipient (other than a transporter) <u>City</u>	Location Description for the Immediate Subsequent Recipient (other than a transporter) State or Region	Location Description for the Immediate Subsequent Recipient (other than a transporter) ZIP or Postal Code	Location Description for the Immediate Subsequent Recipient (other than a transporter) <u>Country</u>	
Enter your KDEs Here	Enter your KDEs Here	Enter your KDEs Here	Enter your KDEs Here	Enter your KDEs Here	Enter your KDEs Here	Enter your KDEs Here	

Location Description for the Location from which you Shipped the Food Business Name	Location Description for the Location from which you
(Name of the Company Operating the Location the Food	(Phone Number to Call the Location the Food Shipped_ from)

Enter your KDEs Here




Location Description for the Location from which you Shipped the Food	Location Description for the Location from which you	Location Description for the Location from which you Shipped the Food State or Region	Location Description for the Location from which you Shipped the Food ZIP or Postal Code	Location Description for the Location from which you_ Shipped the Food	<u>Shipping Date</u> (mm/dd/yyyy)	Location Description for the Traceability Lot Code Source Business Name (Business Name of the Traceability Lot Code Source).	Location Description for the Traceability Lot Code Source <u>Phone Number</u> (Phone Number to Call the Traceability Lot Code Source).	Location Description for the Traceability Lot Code Source Street Address or Geographic Coordinates (Street Address or Geographic Coordinates of the Traceability Lot Code Source)
Enter your KDEs Here	Enter your KDEs Here	Enter your KDEs Here	Enter your KDEs Here	Enter your KDEs Here	Enter your KDEs Here	Enter your KDEs Here	Enter your KDEs Here	Enter your KDEs Here



Location Description for the Traceability Lot Code Source	Location Description for the Traceability Lot Code Source State/Region	Location Description for the Traceability Lot Code Source ZIP/Postal Code		Traceability Lot Code Source Reference (may be provided instead of the location description for the TLC Source) (Shareable reference (e.g., URL, FDA FFRN) to pass along the supply chain, which FDA can use to access the Location Description where the Traceability Lot Code was assigned)	Reference Document Type (e.g., Advance Shipping Notice, Bill of Lading (BOL), Invoice)	<u>Reference Document Number</u> (e.g., ASN 10212025, BOL 042520 XYZ, Invoice 750A)	<u>Reference Document Type2</u> (Additional reference document type related to the shipping of this food if needed)	Reference Document Number2 (Corresponding number of the additional reference document_if needed)
Enter your KDEs Here	Enter your KDEs Here	Enter your KDEs Here	Enter your KDEs Here	Enter your KDEs Here	Enter your KDEs Here	Enter your KDEs Here	Enter your KDEs Here	Enter your KDEs Here

		·


<u>Traceability Lot Code</u> (The Traceability Lot Code assigned to the food by the Initial Packer / First Land Based Receiver / person who <u>Transformed the Food</u>)	<u>Quantity</u> (<u>e.g., 6, 25, 100, 200)</u>	Unit of Measure (e.g., cases, reusable plastic containers, tanks, pounds)	Product Description Product Name	Product Description Brand Name (if applicable) [Marketed Brand of this food product]	<u>Product Description</u> <u>Commodity (if applicable)</u> (e.g., Melon, Lettuce, Tuna, Soft Cheese)	<u>Product Description</u> <u>Variety (if applicable)</u> (e.g., Small White Honeydew, Romaine, Albacore, Queso <u>Fresco)</u>	<u>Product Description</u> <u>Packaging Size</u> (Packaging Configuration OR Count OR Weight + Unit of <u>Measure</u>)	<u>Product Description</u> <u>Packaging Style</u> (e.g., Cartons, Trays, Cases, Clamshell, etc.)
Enter your KDEs Here	Enter your KDEs Here	Enter your KDEs Here	Enter your KDEs Here	Enter your KDEs Here	Enter your KDEs Here	Enter your KDEs Here	Enter your KDEs Here	Enter your KDEs Here




Location Description for the Immediate Previous Source (other than a transporter)	Location Description for the Immediate Previous Source (other than a transporter) Phone Number (Phone Number to Call the Location that the Food Arrived from)	Location Description for the Immediate Previous Source (other than a transporter) Street Address or Geographic Coordinates (Street Address or Geographic Coordinates of the Actual Location from which the food was sent).	Location Description for the Immediate Previous Source_ (other than a transporter) <u>City</u>	Location Description for the Immediate Previous Source_ (other than a transporter)	Location Description for the Immediate Previous Source (other than a transporter) ZIP or Postal Code	Location Description for the Immediate Previous Source (other than a transporter) <u>Country</u>
Enter your KDEs Here	Enter your KDEs Here	Enter your KDEs Here	Enter your KDEs Here	Enter your KDEs Here	Enter your KDEs Here	Enter your KDEs Here

<u>e_</u>	Location Description for where the Food was Received Business Name	Location Description for where the Food was Received
	(Name of the Company Operating the Location that	(Phone Number to Call the Location that Received the <u>Food)</u>

Enter your KDEs Here



Location Description for where the Food was Received Street Address or Geographic Coordinates (Street Address or Geographic Coordinates of the Actual Location Where the Food was Received)	Location Description for where the Food was Received	Location Description for where the Food was Received	Location Description for where the Food was Received ZIP or Postal Code	Location Description for where the Food was Received	Date you Received the Food (mm/dd/yyyy)	Business Name	<u>Phone Number</u>	Location Description for the Traceability Lot Code Source <u>Street Address or Geographic Coordinates</u> (Street Address or Geographic Coordinates of the <u>Traceability Lot Code Source</u>)
Enter your KDEs Here	Enter your KDEs Here	Enter your KDEs Here	Enter your KDEs Here	Enter your KDEs Here	Enter your KDEs Here	Enter your KDEs Here	Enter your KDEs Here	Enter your KDEs Here



ocation Description for the Traceability Lot Code Source <u>City</u>	Location Description for the Traceability Lot Code Source <u>State/Region</u>	Location Description for the Traceability Lot Code Source ZIP/Postal Code		Traceability Lot Code Source Reference (may be provided instead of the location description for the TLC Source). (Shareable reference (e.g., URL, FDA FFRN) to pass along the supply chain, which FDA can use to access the Location Description where the Traceability Lot Code was assigned).	Reference Document Type	<u>Reference Document Number</u> (e.g., 24 1103 48, ASN 10212025, BOL 042520 XYZ)	Reference Document Type2 (Additional reference document type related to the receiving of this food _ if needed)	Reference Document Number2 (Corresponding number of the additional reference_ document_if needed)
Enter your KDEs Here	Enter your KDEs Here	Enter your KDEs Here	Enter your KDEs Here	Enter your KDEs Here	Enter your KDEs Here	Enter your KDEs Here	Enter your KDEs Here	Enter your KDEs Here
								1

Traceability Lot Code (which you must assign if one has not already been assigned) (does not apply if you are a Retail Food Establishment or Restaurant) (The Traceability Lot Code you assigned to the food received from an exempt entity)	<u>Quantity</u> <u>(e.g., 6, 25, 100, 200)</u>	<u>Unit of Measure</u> (e.g., 6 cases, 25 reusable plastic containers, 100 tanks, 200 pounds)	Product Description Product Name	Product Description Brand Name (if applicable) (Marketed Brand of this food product)	Product Description
Enter your KDEs Here	Enter your KDEs Here	Enter your KDEs Here	Enter your KDEs Here	Enter your KDEs Here	Enter your KDEs Here

Product Description Variety (if applicable)

(e.g., Small White Honeydew, Romaine, Albacore, Queso <u>Fresco</u>)

Enter your KDEs Here

Product Description Packaging Size Product Description Packaging Size Packaging Style	(other than a transporter) Business Name	Location Description for the Immediate Previous Source (other than a transporter) Phone Number (Phone Number to Call the Location that the Food Arrived from)	(other than a transporter) Street Address or Geographic Coordinates	Location Description for the Immediate Previous Source (other than a transporter) City	Location Description for the Immediate Previous Source	Location Description for the Immediate Previous Source (other than a transporter)
---	---	---	--	--	--	--

| Enter your KDEs Here |
|----------------------|----------------------|----------------------|----------------------|----------------------|----------------------|
| | | | | | |

4 <u> </u>			
4 H	1 contraction of the second		

Enter your KDEs Here

Location Description for the Immediate Previous Source (other than a transporter) <u>Country</u>	Business Name	Location Description for where the Food was Received (i.e., the <u>Traceability Lot Code Source)</u> <u>Phone Number</u> (Phone Number to Call the Location that Received the Food and where the Traceability Lot Code was assigned)	Street Address or Geographic Coordinates	Location Description for where the Food was Received (i.e., the Traceability Lot Code Source) <u>City</u>	Location Description for where the Food wa <u>the Traceability Lot Code Source</u> <u>State/Region</u>
Enter your KDEs Here	Enter your KDEs Here	Enter your KDEs Here	Enter your KDEs Here	Enter your KDEs Here	Enter your KDEs Here

was Received (i.e.,	Location Description for where the Food was Received (i.e.,
urce)	the Traceability Lot Code Source)
	ZIP/Postal Code

Location Description for where the Food was Received (i.e. <u>the Traceability Lot Code Source)</u> <u>Country</u>	Traceability Lot Code Source Reference (if applicable) (Shareable reference (e.g., URL, FDA FFRN) to pass along the supply chain, which FDA can use to access the Location Description where the Traceability Lot Code was assigned)	<u>Receive Date</u> (mm/dd/yyyy)	Reference Document Type (e.g., Receipt of Goods, Advance Shipping Notice, Bill of Lading (BOL))	<u>Reference Document Number</u> (e.g., 24 1103 48, ASN 10212025, BOL 042520 XYZ)	Reference Document Type2 (Additional reference document type related to the receiving of this food if needed).	1
Enter your KDEs Here	Enter your KDEs Here	Enter your KDEs Here	Enter your KDEs Here	Enter your KDEs Here	Enter your KDEs Here	

Reference Document Number2

(Corresponding number of the additional reference document if needed)

<u>Traceability Lot Code for the FTL Food used in</u> <u>Transformation (if applicable)</u> (The Traceability Lot Code of the incoming food used in this <u>transformation)</u>	Product Description for the Incoming FTL Food used in Transformation (if applicable) Product Name	Product Description for the Incoming FTL Food used in Transformation (if applicable) Brand Name (if applicable) (Marketed Brand for the incoming food used in transformation)	Product Description for the Incoming FTL Food used in Transformation (if applicable) Commodity (if applicable) (e.g., Lettuce, Tuna)	Product Description for the Incoming FTL Food used in <u>Transformation (if applicable)</u> <u>Variety (if applicable)</u> (e.g., Romaine, Albacore)	Product Description for the Incoming FTL Food used in Tran (if applicable) Packaging Size (Packaging Configuration OR Count OR Weight + Unit of f
Enter your KDEs Here	Enter your KDEs Here	Enter your KDEs Here	Enter your KDEs Here	Enter your KDEs Here	Enter your KDEs Here

 Product Description for the Incoming FTL Food used in Transformation (if applicable) Packaging Style

 f Measure)
 (e.g., Cartons, Trays, Cases, Clamshell, etc.)

Enter your KDEs Here

				Location Description for where you Transformed the Food	Location Description for where you Transformed the Food	Location Description for where you Transformed the Food		
9	uantity of the food from this traceability lot that was used	Unit of measure for the food from this traceability lot that		(i.e., the Traceability Lot Code Source)	(i.e., the Traceability Lot Code Source)	(i.e., the Traceability Lot Code Source)	Location Description for where you Transformed the Food	Location Description for where you Transformed the Food
	in the transformation (if applicable)	was used in the transformation (if applicable)	New Traceability Lot Code you assigned to the Food	Business Name	Phone Number	Street Address or Geographic Coordinates	(i.e., the Traceability Lot Code Source)	(i.e., the Traceability Lot Code Source)
			Produced Through Transformation				<u>City</u>	<u>State/Region</u>
	<u>(e.g., 6, 25, 100, 200)</u>	(e.g., cases, reusable plastic containers, tanks, pounds)			(Phone Number to Call the Location where the Traceability			
				Traceability Lot Code was assigned)	Lot Code was assigned)	Location where the Food was Transformed)		

Enter your	KDEs Here	

Enter your KDEs Here

Location Description for where you Transformed the Food (i.e., the Traceability Lot Code Source) <u>ZIP/Postal Code</u>	Location Description for where you Transformed the Food (i.e., the Traceability Lot Code Source)	Traceability Lot Code Source Reference (if applicable) (Shareable reference (e.g., URL, FDA FFRN) to pass along the supply chain, which FDA can use to access the Location Description where the Traceability Lot Code was assigned)	<u>Transformation Completion Date</u> (mm/dd/yyyy)	Product Description for the Food Produced through <u>Transformation</u> <u>Product Name</u>	Product Description for the Food Produced through Transformation Brand Name (if applicable) (Marketed Brand of a food produced through this transformation)	Product Description for the Food Produced through <u>Transformation</u> <u>Commodity (if applicable)</u> (e.g., Sliced Apples, Bagged Salad, Tuna Salad, Soft Cheese)	Product Description for the Food Produced through Transformation Variety (if applicable) (e.g., Red Delicious, Queso Fresco)
Enter your KDEs Here	Enter your KDEs Here	Enter your KDEs Here	Enter your KDEs Here	Enter your KDEs Here	Enter your KDEs Here	Enter your KDEs Here	Enter your KDEs Here

|--|

Enter your KDEs Here

Enter your KDEs Here

Reference Document Type2

(Additional reference document type related to the transformation of this food if needed)

```
<u>Reference Document Number2</u>
```

(Corresponding number of the additional reference document if needed)

Enter your KDEs Here

Name of the Food Directly Purchased from Farm	Name of the Farm that was the source of the Food	<u>Address of the Farm that was the source of the Food - Street</u> <u>Address or Geographic Coordinates</u>	<u>A</u> (
Enter your KDEs Here	Enter your KDEs Here	Enter your KDEs Here	

Address of the Farm that was the source of the Food -<u>City</u> Enter your KDEs Here

<u>Address of the Farm that was the source of the Food -</u> <u>State/Region</u>	<u>Address of the Farm that was the source of the Food -</u> <u>Zip/Postal Code</u>	<u>Address of the Farm that was the source of the Food -</u> <u>Country</u>
Enter your KDEs Here	Enter your KDEs Here	Enter your KDEs Here

Farm Purchase by RFE or Rest.

Name of the Product Purchased	<u>Date of Purchase</u> (mm/dd/yyyy)	Name of the Place of Purchase
Enter your KDEs Here	Enter your KDEs Here	Enter your KDEs Here

Address of the Place of Purchase -Street Address or Geographic Coordinates Enter your KDEs Here

<u>Address of the Place of Purchase -</u> <u>City</u>	<u>Address of the Place of Purchase -</u> <u>State/Region</u>	Address of the Place of Purchase - Zip/Postal Code	
Enter your KDEs Here	Enter your KDEs Here	Enter your KDEs Here	

Address of the Place of Purchase -<u>Country</u>

Name of the Food Obtained from a Farm through a Farm to Address of the Farm that was the source of the Food -Address of the Farm that was the source of the Food -Name of the Farm that was the source of the Food School or Farm to Institution Program Street Address or Geographic Coordinates <u>City</u> Enter your KDEs Here Enter your KDEs Here Enter your KDEs Here Enter your KDEs Here

<u>Address of the Farm that was the source of the Food -</u> <u>State/Region</u>	<u>Address of the Farm that was the source of the Food -</u> <u>Zip/Postal Code</u>	<u>Address of the Farm that was the source of the Food -</u> <u>Country</u>
Enter your KDEs Here	Enter your KDEs Here	Enter your KDEs Here

Farm to School or Institution